FILED

2018 JUL -5 PM 1:0

# LETHAL INJECTION EXECUTION MANUAL

# EXECUTION PROCEDURES

# FOR

# LETHAL INJECTION

This manual contains a summary of the most significant events and departmental procedures to be followed in the process of carrying out the orders of the Tennessee Supreme Court regarding the imposition of death by lethal injection. It contains a detailed listing of some of the duties and responsibilities of certain key departmental personnel. In addition, the manual covers institutional perimeter security prior to, during, and subsequent to an execution.

It will be used as a guideline for the Warden to assure that operational functions are properly planned with the staff who have designated responsibilities in performing a judicially ordered execution by lethal injection.

SECTION VIII (PERIMETER SECURITY) IS

# CONFIDENTIAL

AND IS NOT FOR PUBLIC RELEASE.

Rev. July 5, 2018

Page 1

# TABLE OF CONTENTS LETHAL INJECTION

I.	Introduction		
	Commissioner's Statement	6	
II.	Definitions		
	Definitions	8	
	Diagram of Capital Punishment Unit	10	
III.	<b>Duties of Management and Administrative Personnel</b>		
	Riverbend Maximum Security Institution Personnel	12	
	Warden	13	
	Associate Warden of Security	14	
	Lethal Injection Recorder	15	
	Death Watch Supervisor	16	
	Institutional Chaplain	17	
	Security Systems Technicians	18	
	Physician	19	
	IV Team	20	
	Facility Maintenance Supervisor	21	
	Extraction Team	22	
	Escort Officer(s)	23	
	Central Office Personnel	24	
	Commissioner	25	
	Assistant Commissioner of Prisons	26	
	Director of Communications and Public Relations	27	
	Director of Office of Investigation and Compliance	28	
	Director of Victim Services	29	
IV.	Selection and Training of Staff		
	Execution Team Member Selection Criteria, Lethal Injection	31	
	Training of Execution Team Members	32	
V.	Procurement, Preparation, Introduction of the Lethal Injection		
	Chemical, and Procedures of Accountability		
	Chemicals Used in Lethal Injection	34	
	Compounded Preparations-Procurement, Storage, Accountability,		
	and Transfer of the Chemical	35	

Hev July 5, 2018

Page 2

# TABLE OF CONTENTS LETHAL INJECTION CON'T

	Commercially Manufactured Drugs: Procurement, Storage,	
	Accountability, and Transfer of the Chemical	37
	Lethal Injection Chemical Set-up an Preparation	39
	IV Line Set-up	41
	Insertion of a Catheter and Connection of IV Lines	42
	Chemical Administration and IV Monitoring	44
VI.	Death Watch Procedures	
	Staff Responsibilities and Special Procedures	47
	Execution Team	51
	Death Watch Supervisor	53
	Control Monitor	56
	Floor Officer Monitor	60
	Day 1	62
	Day 2	62
	Day 3- Execution Day	63
	Day 3 – Evening Schedule	64
	Post Execution	68
	Contingency Issues	69
VII.	Victim Services	
	Victim Services	71
VIII.	Perimeter Security - CONFIDENTIAL - Not for Public Release	
	Perimeter Security Assignments	74
	Perimeter Aerial Diagram	78
IX.	Forms	
	Notification Letter to Sheriff's Office to Witness Execution of Inmate	80
	Notification Letter to Inmate's Family to Witness Execution	81
	Physician's Inventory Checklist	82
	IV Team Inventory Checklist	83
	Chemical Preparation Time Sheet	84
	Day of Execution - Lethal Injection Execution Recorder Checklist	86

# TABLE OF CONTENTS LETHAL INJECTION CON'T

Lethal Injection Chemical	
Administration Record (Red)	89
Lethal Injection Chemical	
Administration Record (Blue)	90
News Release	91
Affidavit Concerning Method of Execution	
Application for News Media Representative	93
Affidavit to Select Defense Counsel Witness to Execution	98
Form Pharmacist Contract	

# I. INTRODUCTION



RIVERBEND MAXIMUM SECURITY INSTITUTION



The Tennessee Department of Correction is responsible for the incarceration of convicted felons serving sentences ranging from one year to death. Individuals sentenced to death are executed at Riverbend Maximum Security Institution. Upon the exhaustion of an inmate's appeals, the execution process shall begin.

In the capacity as Commissioner of the Tennessee Department of Correction, it is my duty by law to oversee the humane and constitutional execution of individuals sentenced to death by judicial authority in Tennessee. Tennessee law establishes lethal injection as the primary method for carrying out a death sentence and authorizes the Department to promulgate rules and regulations for the procedures for lethal injection. This manual explains the procedures for lethal injection. It will be reviewed annually, or as needed, by a designated panel.

Commissioner

July 5, 2018

Date

Rev. July 5, 2018

Page 6

# II. DEFINITIONS



RIVERBEND MAXIMUM SECURITY INSTITUTION

Rev. July 5, 2018

Page 7

# DEFINITIONS

The definitions listed below pertain only to the Lethal Injection Process within this manual.

Catheter A thin flexible tube that is inserted into a part of the body to inject

fluid.

Death Watch A period of time immediately prior to an execution during which

special procedures are implemented in order to ensure that the

execution is carried out in a safe and orderly manner.

Death Watch Area An area that includes the inmate's cell(s), contact and non-contact

visitation areas, the control room, and the secured monitoring area.

**Drip Chamber** A hollow device that provides a visual of the drip/flow.

EMT Emergency Medical Technician

Execution Team The Execution Team shall consist of: the Warden, Associate Warden of

Security, Executioner, Extraction Team, Death Watch Team, IV Team, Lethal Injection Recorder, Facility Maintenance Supervisor,

ITS Security Systems Technician(s), and Escort Officer(s).

Extension Line The clear tubing used to administer fluids.

Extraction Team Execution Team members who are responsible for the removal,

restraint, and movement of the inmate during the time of execution.

Flash Chamber A device that precludes blood leakage as a needle is removed from the

catheter and an IV unit is coupled to the catheter.

Gurney A wheeled stretcher for transporting.

IV Intravenous

Inventory Ledger Permanent record of Lethal Injection Chemicals maintained in the key

control area of the armory area of Building 7 at RMSI

**Lethal Injection** A room where the Executioner administers the lethal injection

Room chemical(s) at the direction of the Warden.

LIC Lethal Injection Chemical(s)

Pan Tilt Zoom The camera used by the Execution Team in the Lethal Injection Room.

Camera (PTZ) The camera monitors the condemned inmate's IV site(s).

Solution Set Equipment designed to administer an IV.

# **DEFINITIONS - CON'T**

Syringe A medical instrument used to inject fluids into the body or draw them

from it.

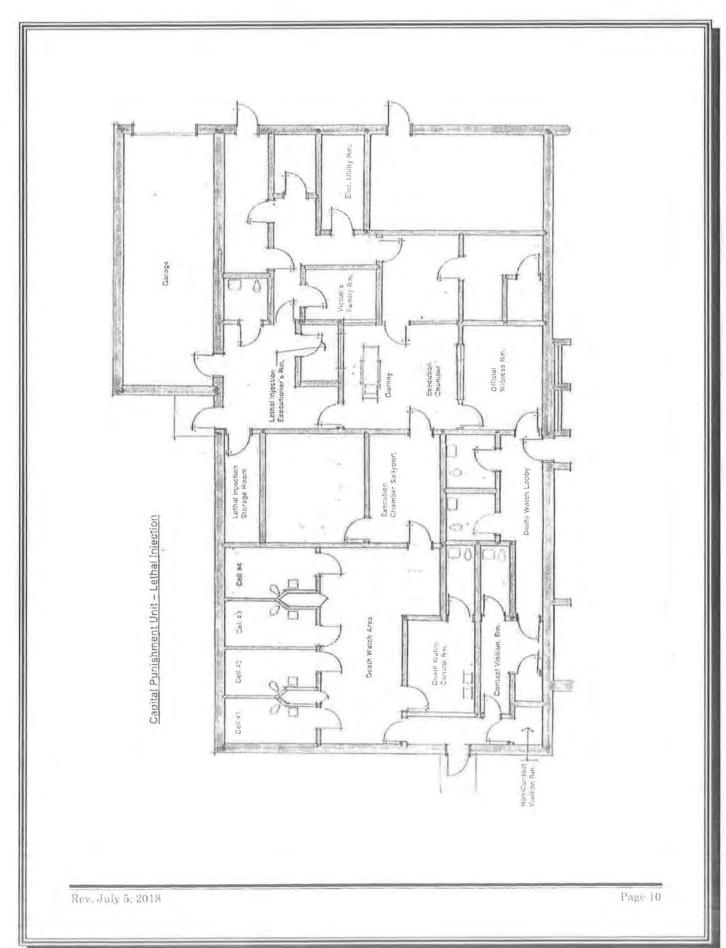
Tourniquet A compression device used to cut off the flow of blood to a part of the

body, most often an arm or leg. It may be a special surgical instrument, a rubber tube, a strip of cloth, or any flexible material that can be

tightened to exert pressure.

Note: Whenever the masculine pronoun is used in this manual, it applies

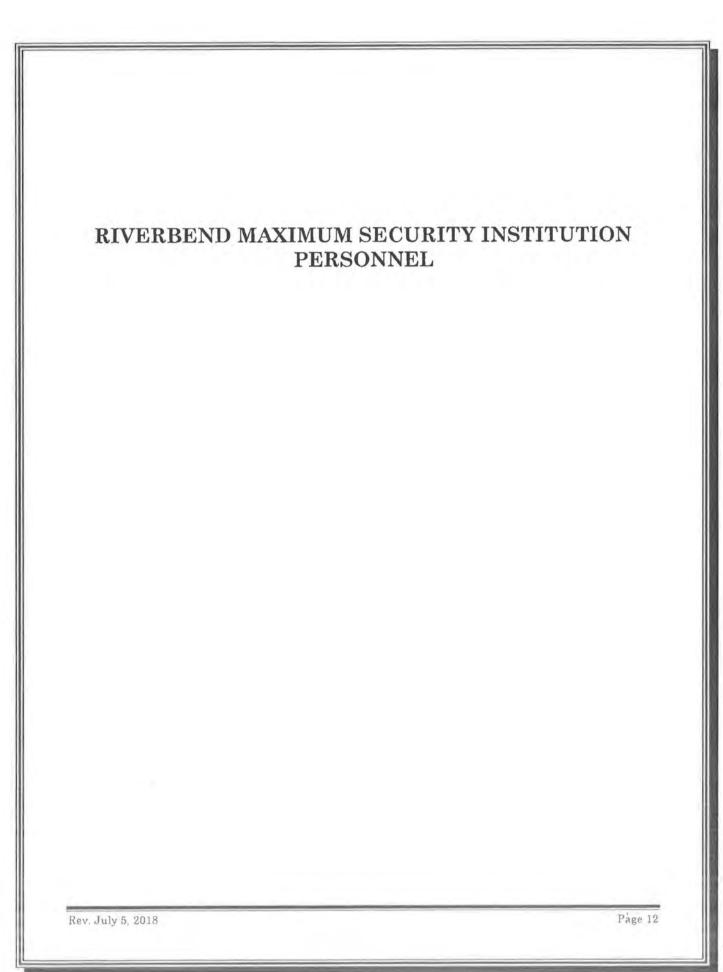
equally to a female.



# III. DUTIES OF MANAGEMENT AND ADMINISTRATIVE PERSONNEL



RIVERBEND MAXIMUM SECURITY INSTITUTION



# WARDEN

# Primary Role

To ensure that the procedures prescribed by law and as outlined in this manual are performed, either by personal performance or by delegation.

### Duties:

- 1. To ensure that the security of the institution is maintained.
- 2. To ensure that condemned inmates sentenced prior to January 1, 1999, are given the opportunity to select electrocution or lethal injection as a legal means of execution at least 30 days before the execution by presenting the inmate with the Affidavit Concerning Method of Execution Form (See p. 92).
- To explain to the inmate the procedures and activities which will take place during Death Watch.
- 4. To control any contact between the condemned inmate and other persons.
- To coordinate the notification of official witnesses of the date and time to be at the institution to witness the scheduled execution.
- 6. To coordinate the appointment of execution team staff member(s).
- 7. To select a person to serve as Executioner.
- 8. To set the precise hour and minute of execution, subject to approval of the Commissioner and the Department's General Counsel.
- To arrange for the presence of a physician to carry out functions as set forth on page 19.
- 10. To coordinate with the Medical Examiner for disposition of the body.
- To keep the Commissioner and Assistant Commissioner of Prisons informed of the progress towards and implementation of the execution.
- 12. To control activation of closed circuit TV to the victim family witness room.
- 13. To order the Executioner, either verbally or by gesture, to proceed with execution.
- 14. To cause the announcement to significant parties and the public of the fact that the sentence of execution has been carried out.

# ASSOCIATE WARDEN OF SECURITY

### Primary Role

Assist the Warden in performing execution procedures and substitute for the Warden if he is unable to perform his duties.

### Duties:

- To ensure the security of the condemned inmate.
- 2. To supervise preparation of the Death Watch cell area, Execution Chamber, and the condemned inmate for execution.
- 3. To coordinate and/or approve, with assistance by assigned security staff, visits and phone calls permitted to the condemned inmate.
- 4. To provide the final inspection of restraint devices to ensure the condemned inmate is secured on the gurney prior to placing IV catheters in each arm.
- To ensure that any blinds between the witness room and the Execution Chamber are closed prior to the witnesses entering and opened after the witnesses are seated.
- 6. To supervise the removal of the body from the Execution Chamber.
- To coordinate the release of the condemned inmate's body to the authorized recipient or coordinate burial at State expense in the event no one claims the body.

# LETHAL INJECTION RECORDER

# Primary Role

Assist the Warden in carrying out his duties.

### Duties:

- 1. To coordinate and supervise the movement of the Execution Team to and from the Execution Chamber, and aid in maintaining the team's anonymity.
- 2. To process applications for the selection of news media representatives to attend executions.
- To complete the Lethal Injection and Execution Recorder Checklist. (See Section IX Forms)

# DEATH WATCH SUPERVISOR

# Primary Role

To coordinate all security requirements for the inmate during the Death Watch and to supervise all correctional officers assigned any responsibilities for direct supervision of the inmate during Death Watch, including preparation of the condemned inmate.

### Duties:

- 1. To prepare a duty schedule for officers assigned this detail.
- To review post orders for correctional officers and to become familiar with all functions of subordinates.
- 3. To ensure that the condemned inmate personally inventories his personal property and packs away all items he is not permitted to retain. The Death Watch Supervisor, inmate, and one witness will sign the property inventory. The sealed property will be retained in storage in the Property Room until removed by the inmate's designee.
- 4. To maintain a bound ledger of information related to Death Watch associated activities. This log will contain a record of all visitors, meals served, shaving, handling of mail, inmate behavior, movement, communications, etc.
- To permit only authorized persons to enter the Death Watch area. The Warden will provide a list of authorized personnel.
- 6. To maintain a sufficient amount of clothing in the inmate's size in order to provide a change of clothing each time the inmate leaves the cell. The Death Watch Officers will have custody of the clothing to be stored.
- 7. To ensure that cellular phones, cameras, audio, and video equipment are <u>not</u> taken into the Death Watch area or the Execution Chamber at any time during Death Watch or at the time of execution, unless authorized by the Warden.
- To coordinate movement of witnesses entering and exiting witness rooms during the execution process.
- 9. To activate and deactivate the closed circuit TV and audio speaker systems at the prescribed times during the execution process.
- To ensure the events pertaining to the execution are documented by the Lethal Injection Recorder on the Lethal Injection Execution Recorder Checklist.

# INSTITUTIONAL CHAPLAIN

### Primary Role

To offer and deliver chaplaincy services to the condemned inmate and the inmate's family as needed.

### Duties:

- 1. To ask the inmate to specify in writing the preferred funeral arrangements and the preferred recipients of personal property. If a legal will is requested, the Chaplain will coordinate with the TDOC Staff Attorney.
- 2. To say a brief prayer of intercession immediately prior to execution (if requested).
- 3. To assist in the release of the executed inmate's body to the authorized next-of-kin recipient or mortician through the State Medical Examiner.

# SECURITY SYSTEMS TECHNICIANS

# Primary Role

To ensure that the closed circuit television and the audio systems between the Execution Chamber and witness room(s) are functioning properly at the scheduled time of execution.

# PHYSICIAN

# Physician's Primary Role

To pronounce death.

### Duties:

- 1. To be present at the time of execution in the capital punishment garage.
- As an ultimate and last option, the physician may perform a venous cut-down procedure should the IV Team be unable to find a vein adequate to insert the catheter.
- 3. To examine the body for vital signs five minutes after the LIC has been injected.
- 4. To notify the Warden if the inmate is not legally dead.
- 5. To pronounce death if no vital signs are detected.

# IV TEAM

# Primary Role

To establish properly functioning IV lines for administration of the lethal injection chemical(s).

### Duties:

- 1. To prepare the IV equipment.
- 2. To make sure the equipment used is in working order.
- 3. To locate sites for intravenous use.
- 4. To make sure vascular access is properly established.
- 5. To make sure the IV lines are flowing properly.
- 6. To document the injection of the LIC(s) on the Lethal Injection Chemical Administration Record sheet.

# FACILITY MAINTENANCE SUPERVISOR

Primary Role

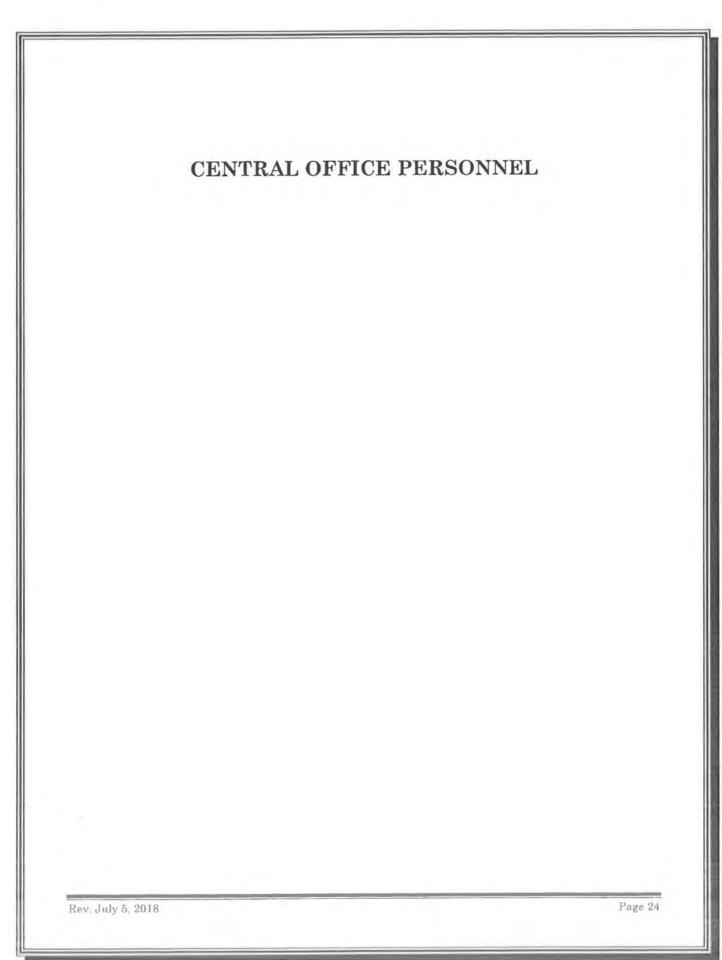
To assist with the witnesses.

# EXTRACTION TEAM

Primary Role

To escort and secure the condemned inmate during the execution process.

# ESCORT OFFICER(S) Primary Role To accompany and guide witnesses during the execution process.



# COMMISSIONER

# Primary Role

To oversee the administration of judicial executions in Tennessee.

### Duties:

- To ensure that the chemical(s) used for lethal injection has/have been properly acquired, stored, and accounted for.
- 2 Approximately ten minutes prior to the time scheduled for the execution, the Commissioner will establish telephone contact with the Governor's Legal Counsel.
- 3 To communicate to the Warden any circumstances that could alter or delay the execution.
- 4 To arrange for or mandate an Employee Assistance Program (EAP) debriefing as needed.

# ASSISTANT COMMISSIONER OF PRISONS

# Primary Role

To be stationed at the Command Post or location designated by the Commissioner and to work directly with the Commissioner and perform any assigned duties.

### Duties:

- 1. To serve as liaison to all support units and to conduct an operational debriefing of all security and procedural personnel after the execution.
- 2. To maintain telephone and/or radio contact with the Warden and other personnel.
- To coordinate with the Metropolitan Nashville Police Department and Tennessee Highway Patrol and any additional security forces required.

# DIRECTOR OF COMMUNICATIONS AND PUBLIC RELATIONS

# Primary Role

To coordinate all media operations associated with the execution.

### Duties:

- To provide assistance to the Warden in obtaining telephone communications needed by media representatives.
- 2. To coordinate all visits by media representatives both prior to and subsequent to an execution.
- To notify the media of the witness lottery by faxing an advisory to the Associated Press.
- 4. To attend the media drawing held at RMSI and send out a notification to the Associated Press regarding who was selected.
- To compile a press kit including guidelines, specifics of the case for which the inmate is being executed, and other related policies and statutes needed for the execution.
- 6. To communicate with the Governor's communication staff about who will be available to address media inquiries.
- To coordinate with the Governor's Director of Communications any press releases and public messages.
- 8. To establish a contact sheet with names, assignments, and contact numbers of each Public Information Officer involved. The Warden will be issued a copy.
- To coordinate with the Facility Maintenance Supervisor to create a staging area with a podium for news briefings.
- 10. To establish a schedule for news briefings.

# DIRECTOR OF THE OFFICE OF INVESTIGATION AND COMPLIANCE

# Primary Role

To coordinate all external security and tactical activities associated with the execution.

### Duties:

- 1. No less than a week before the execution, to schedule a security meeting with participating external agencies.
- 2. To coordinate security assignments with participating external agencies.
- 3. In consultation with the Assistant Commissioner of Prisons, to coordinate tactical activities as necessary.
- 4. To work with the Escort Officer(s) in accompanying witnesses.

Page 28

# DIRECTOR OF VICTIM SERVICES

# Primary Role

To work with victims, family members, and other interested parties involved in the execution process.

### Duties:

- To confirm the list of individuals registered for notification.
- 2. To mail execution notification letters and packets. (See Section IX Forms)
- 3. To work closely with the victim liaison from the Attorney General's office.
- 4. To work with the Escort Officer(s) in accompanying witnesses.

# IV. SELECTION AND TRAINING OF STAFF



RIVERBEND MAXIMUM SECURITY INSTITUTION

Rev. July 5, 2018

Page 30

# EXECUTION TEAM MEMBER SELECTION CRITERIA LETHAL INJECTION

Certain persons are members of the Execution Team by virtue of their official position (i.e. Warden, Associate Warden of Security). The Warden selects the remaining team and considers at a minimum the following general criteria for other members:

- 1. Length of service.
- 2. Ability to maintain confidentiality.
- 3. Maturity.
- 4. Willingness to participate.
- 5. Satisfactory work performance.
- 6. Professionalism.
- 7. Staff recommendations to the Warden.
- 8. Review of personnel files by the Warden prior to selection.

The following positions on the Execution Team are specialized and have specific requirements:

1.	Three (3) EMTs - Paramedic	Certified Emergency Medical Technician	
2.	Three (3) Correctional Staff	Received IV training through the Tennessee Correction Academy by qualified medical professionals.	
3.	Facility Maintenance Supervisor	A person knowledgeable of the institution's physical plant and equipment.	
4,	Security Systems Technician(s)	Must be an Electronic Security Systems Specialist 1 or above with audio/visual experience.	

# TRAINING OF EXECUTION TEAM MEMBERS

# Execution Team

The Execution Team shall consist of: the Warden, Associate Warden of Security, Executioner, IV Team, Extraction Team, Death Watch Team, Lethal Injection Recorder, Facility Maintenance Supervisor, ITS Security Systems Technician(s), and Escort Officers.

# Training

- 1. All Execution Team members must read the Lethal Injection Execution Manual when they become members of the Execution Team. Additionally, the Warden or designee holds a class during which the manual is reviewed and clearly understood by all participants. At least annually, the Warden or designee holds an Execution Manual review class for all members of the Execution Team.
- 2. The Execution Team simulates Day 3 (Execution Day) of the Death Watch Procedures and the steps outlined in Section 4 for at least one (1) hour each month. Additional training is held within two weeks before a scheduled execution. A training record is maintained to document all staff members who participate in the training.

The simulation includes all steps of the execution process with the following exceptions:

- A. Volunteers play the roles of the condemned inmate and physician.
- B. Saline solution is substituted for the lethal chemicals.
- C. A body is not placed in the body bag.
- 3. All training that occurs is documented. The documentation includes the times and dates of the training, the participants, and the training content.

### Executioner

The Executioner receives initial and periodic instruction from a qualified medical professional.

# V. PROCUREMENT, PREPARATION, INTRODUCTION OF THE LETHAL INJECTION CHEMICAL, AND PROCEDURES OF ACCOUNTABILITY



RIVERBEND MAXIMUM SECURITY INSTITUTION

# CHEMICALS USED IN LETHAL INJECTION

The Department will use the following protocol for carrying out executions by lethal injection:

Midazolam

100 ml of a 5mg/ml solution (a total of 500 mg)

Vecuronium

100 ml of a 1mg/ml solution (a total of 100 mg)

Bromide

Potassium

120 ml of a 2 mEq/ml solution (a total of 240 mEq)

Chloride

Chemicals used in lethal injection executions will either be FDA-approved commercially manufactured drugs; or, shall be compounded preparations prepared in compliance with pharmaceutical standards consistent with the United States Pharmacopeia guidelines and accreditation Departments, and in accordance with applicable licensing regulations.

# COMPOUNDED PREPARATIONS: PROCUREMENT, STORAGE, ACCOUNTABILITY, AND TRANSFER OF THE CHEMICAL

### Procurement

Upon receipt of an order setting an execution date, the Commissioner or his designee shall contact a physician to obtain a physician's order for the LIC. The Commissioner or his designee shall submit the physician's order to a licensed pharmacy or pharmacist to be filled. The Pharmacist shall compound all drugs in a clean sterile environment in compliance with pharmaceutical standards for identity, strength, quality, and purity of the compounded drug that are consistent with United States Pharmacopoeia guidelines and accreditation Departments and in accordance with applicable licensing regulations pertaining to pharmacies compounding sterile preparations. (See pp. 99-104) The Pharmacist shall arrange for independent testing of the compound for potency, sterility, and endotoxins. Compounded preparations shall be transferred, stored and maintained in accordance with the directions of the Pharmacy with which the Department has a Pharmacy Services Agreement which shall be in compliance with pharmaceutical standards and consistent with United States Pharmacopeia guidelines.

# Storage of LIC

- When the LIC is received, a member of the Execution Team and the Warden take the LIC to the armory area of Building 7 at RMSI. The LIC is not stored in the weapon area of the armory due to the occasional employee traffic but rather in the key control section of the armory where there is the least employee need for access. The LIC is placed in an unmovable heavy gauge steel container with security grade locks.
- 2. All locking devices and storage containers are designed to prevent access to anyone without the proper keys or result in such destruction that entry into the container is unmistakable. There is only one key to access the storage container. That key is issued permanently to the Warden of RMSI. The Warden also has the pattern key to the container in his possession. There are no other duplicates produced. The Warden surrenders the key to no one other than the one member of the Execution Team designated for inventorying the LIC and only for the duration of the count and expiration checking of the LIC. Only the Warden or designee is allowed to access the storage container.
- 3 The LIC on hand is monitored for expiration dates. All of the LIC boxes/bottles have an expiration date, and all are in tamper-proof containers. As the LIC reaches its expiration date, it shall be disposed of by hazardous waste pick-up.

# Accountability of LIC

- A permanently bound ledger is maintained in the armory/key control area where all
  employees, including the armory/key control officer(s), sign each time they enter the
  area. The armory/key control officer performs a visual inspection of each container
  upon arrival at his workstation to ensure the proper band is in place and that the
  container has not been compromised in any way.
- A permanently bound ledger is maintained in the storage area that contains a record
  of the LIC. Any LIC removed for use, disposal due to expiration, or for any other
  reason is deducted from the inventory. Any LIC received into the storage container
  is added to the inventory.
- 3. The storage container has a numbered security band that is broken prior to opening the container. The number of the band is recorded in the ledger. When the storage container is opened for any reason, the band is broken and the justification for entry is recorded in the ledger adjacent to the band number. When the storage container is secured and a new band is placed on the container, a new number is recorded in the ledger.
- 4. Upon receipt of the LIC, the Warden or designee proceeds to the armory storage area, secures the LIC, and adjusts the inventory appropriately. Prior to the LIC being placed in storage, the expiration date and lot number or other identifying marking is recorded to ensure that the LIC is properly disposed of at the time of expiration.
- 5. The Warden and the designee jointly verify the inventory of LIC on a semi-annual basis (January/July), at a minimum, and subsequent to each execution. The Warden and the designee make appropriate entries in the ledger with their full signatures that verify the correctness of the LIC count.

# Transfer of Location

- 1. After the LIC is signed out on the appropriate ledger in the armory for execution purposes, the LIC is placed in an inconspicuous container for transport to the Execution Chamber. The Warden's designee is responsible for the delivery of the LIC to the appropriate individuals in the Execution Chamber.
- If the LIC is not used and not compromised in any way, the LIC is returned to the armory, re-entered on the perpetual inventory ledger, and secured in the refrigerator. The LIC is used only for the execution of the inmate for whom it was ordered.

# COMMERCIALLY MANUFACTURED DRUGS: PROCUREMENT, STORAGE, ACCOUNTABILITY, AND TRANSFER OF THE CHEMICALS

#### Procurement

Upon direction from the Commissioner or his designee, a member of the Execution Team checks the supply of chemicals and expiration dates. If it is determined that additional chemicals are needed, the member contacts the Procurement Officer at RMSI. The RMSI Procurement Officer contacts the Procurement Officer at DeBerry Special Needs Facility (DSNF) to order the needed chemicals. When the chemicals are delivered, the Procurement Officer at DSNF contacts the Procurement Officer at RMSI. One of the members of the Execution Team picks up the chemicals at either the DSNF or RMSI warehouse. A member of the Execution Team checks the supply of the chemicals, the concentration, and expiration dates. The Commissioner or his designee ensures that there are enough lethal injection chemicals kept in inventory at RMSI to carry out three executions.

#### Storage of LIC

- The member of the Execution Team and the Warden take the chemicals to the armory area of Building 7 at RMSI. The lethal injections chemicals (LICs) are not stored in the weapon area of the armory due to the occasional employee traffic but rather in the key control section of the armory where there is the least employee need for access. The chemicals are placed in unmovable heavy gauge steel containers with security grade locks.
- 2. All locking devices and storage containers are designed to prevent access to anyone without the proper keys or result in such destruction that entry into the container is unmistakable. There is only one key to access each storage container. That key is issued permanently to the Warden of RMSI. The Warden also has the pattern key to the container in his possession. There are no other duplicates produced. The Warden surrenders the key to no one other than the one member of the Execution Team designated for inventorying the LICs and only for the duration of the count and expiration checking of the LICs. Only the Warden or designee is allowed to access the storage containers.
- The chemicals on hand are monitored for expiration dates. All of the chemical boxes and bottles have an expiration date, and all chemicals are in tamper-proof bottles or containers. As the chemicals reach their expiration dates, they are disposed of by hazardous waste pick-up.

#### Accountability of LICs

- 1. A permanently bound ledger is maintained in the armory/key control area where all employees, including the armory/key control officer(s), sign each time they enter the area. The armory/key control officer performs a visual inspection of each container upon arrival at his workstation to ensure the proper band is in place and that the container has not been compromised in any way.
- A permanently bound ledger is maintained in the storage area that contains a record
  of each LIC. Any LICs removed for use, disposal due to expiration, or for any other
  reason are deducted from the inventory. Any LICs received into the storage
  container are added to the inventory.
- 3. Each storage container has a numbered security band that is broken prior to opening the container. The number of each band is recorded in the ledger. When the container is opened for any reason, the band is broken and the justification for entry is recorded in the ledger adjacent to the band number. When the container is secured and a new band is placed on the container, a new number is recorded in the ledger.
- 4. Upon receipt of the LICs, the Warden or designee proceeds to the armory storage area, secures the LICs, and adjusts the inventory appropriately. Prior to the LICs being placed in storage, the expiration date and lot number or other identifying marking is recorded to ensure that the LIC is properly disposed of at the time of expiration.
- 5. The Warden and the designee jointly verify the inventory of LICs on a semi-annual basis (January/July), at a minimum, and subsequent to each execution. The Warden and the designee make appropriate entries in the ledger with their full signatures that verify the correctness of the LIC count.

#### Transfer of Location

- 1. After the LICs are signed out on the appropriate ledger in the armory for execution purposes, the LICs are placed in an inconspicuous container for transport to the Execution Chamber. The Warden's designee is responsible for the delivery of the LICs to the appropriate individuals in the Execution Chamber.
- 2. In the event the LICs are not used and not compromised in any way, the LICs are returned to the armory, re-entered on the perpetual inventory ledger, and secured in the appropriate container.

# LETHAL INJECTION CHEMICAL SET-UP AND PREPARATION

- 1. Prior to an execution, a minimum of two members of the Execution Team bring the LICs from the armory area directly to the Lethal Injection Room. The amount of chemicals and saline is sufficient to make two complete sets of nine (9) syringes each. One set is color coded red and the back-up set is color coded blue. Each syringe is numbered in the order it is to be administered and labeled with the name of its contents. Only the Warden and one member of the Execution Team have a key to the Lethal Injection Room.
- The LICs are drawn into syringes by one member of the Execution Team. Another member of the Execution Team observes and verifies that the procedure has been carried out correctly.
- 3. Only one syringe is prepared at a time. As they are prepared, the two sets of syringes are positioned in specific holding places in two separate trays color coded red and blue. The syringes are numbered, labeled, and placed in the order they will be administered. One member of the Execution Team will perform this procedure while another member of the Execution Team observes and verifies that the procedure has been carried out correctly. The Chemical Preparation Time Sheet will document the preparation of the LIC. (See Section IX Forms)
- 4. Preparation in accordance with the directions of the Pharmacy with which the Department has a Pharmacy Services Agreement to create of one set of syringes as follows:
  - a. <u>Midazolam</u>: The member of the execution team draws 50 cc of a 5 mg/ml solution of Midazolam in each of two syringes, for a total of 500 mg of Midazolam. These syringes are labeled <u>Midazolam</u> with numbers one (1) and two (2), respectively.
  - b. <u>Saline</u>: The member of the Execution Team draws 50 cc of saline solution from the IV bag into a syringe, which is labeled <u>Saline</u> with the number three (3).
  - c. Vecuronium Bromide: The Vecuronium is in powder form and must be reconstituted with bacteriostatic water. The Vecuronium comes in 10mg vials each of which need to be reconstituted with 10 mL of bacteriostatic water. A total of 10 vials is required to produce 100 mg of the chemical. The member of the execution team draws 50 cc of Vecuronium (1 mg/mL solution) in each of two syringes, for a total of 100 mg of Vecuronium. These syringes are labeled Vecuronium with numbers four (4) and five (5), respectively.

- d. <u>Saline</u>: The member of the Execution Team draws 50 cc of saline solution from the IV bag into a syringe, which is labeled Saline with the number six (6).
- e. <u>Potassium Chloride</u>: The member of the execution team draws 60 cc of a 2 mEq/ml solution of Potassium Chloride in each of two syringes for a total of 240 mEq/mL of Potassium Chloride, These syringes are labeled **Potassium Chloride** with numbers seven (7) and eight (8), respectively.
- f. Saline: The member of the Execution Team draws 50 cc of saline solution from the IV bag into a syringe, which is labeled Saline with the number nine (9).
- 5. The tray is placed on the workstation in the Lethal Injection Room.
- 6. THIS PROCESS WILL BE REPEATED FOR THE SECOND SET OF SYRINGES
- 7. When the execution is complete, all syringes and any of the prepared but unused LIC are sent to the Medical Examiner's office with the body.

#### IV LINE SETUP

REQUIRED ITEMS:

2 BAGS OF 0.9% SODIUM CHLORIDE 2 SOLUTION SETS 2 HEMOSTATS

EXTENSION SETS

TAPE

- Two (2) bags of 0.9% Sodium Chloride Injection USP are hung in the injection room.
   The expiration dates must be checked.
- 2. A Solution Set spike is inserted into each bag with the clamp turned to the off position. The drip chamber is compressed until it is approximately 1/3 filled. The Solution Sets are 85 inches long. The length of the Solution Set may be purchased longer or shorter just as long as there is a port near the spiked end.
- 3. The port nearest the spiked end is opened. This may be done by tearing the plastic and rubber off leaving an open hole.
- 4. Once the port is opened, an extension is inserted. Extensions can be purchased in different lengths. The extension into the first port should be 18 to 24 inches in length. Extensions are added to each end of the Solution Set until it reaches the desired length. The ends should reach from head to toe of the condemned inmate.
- 5. Once the desired length is obtained, the lines should be filled with Sodium Chloride. The clamp is opened, allowing the port to fill. When it is filled it is clamped and capped off. The line that goes to the body continues to fill. The clamp is turned off and the line is capped.
- The line is taped to the port (where the syringe is inserted) in place. The remainder of the line is placed out of the ports in the window. It should be taped in place to keep it from being pinched closed.
- 7. The Sodium Chloride bag and line on the left goes to the left side of the condemned inmate. The left side of the condemned inmate is nearest the wall / window and requires fewer extensions. Repeat #5 and #6. IV lines are ready.

# INSERTION OF A CATHETER AND CONNECTION OF IV LINES

#### Strap Down and Location of the Vein

- 1. The Extraction Team straps the inmate to the gurney in the Death Watch Area.
- 2. The Extraction Team moves the gurney into place in the Execution Chamber and straps it to the floor. Members of the team place arm supports on the gurney and restrain the condemned inmate's arms securely to the gurney. The restraints are secure but not tight enough to slow or stop blood circulation.
- The Extraction Team exits the Execution Chamber after the condemned inmate is in place and secure.
- 4. The IV Team enters the Execution Chamber with an instrument cart. One member of the IV team remains in the Lethal Injection Room.
- 5. The member of the IV Team in the Lethal Injection Room signals the IV team to insert IV lines.
- 6. Size, location, and resilience of veins affect their desirability for infusion purposes. The EMT inserts the first catheter into a vein on the right side of the inmate in the antecubital fossa area. If a catheter cannot be successfully inserted into the antecubital area, the EMT examines other locations for insertion in the following order:
  - a. Forearm
    - b. Wrist
    - c. Back of the hand
    - d. Top of the foot
    - e. Ankle, lower leg, or other appropriate locations as determined by the EMTs
- 7. In the unlikely event that none of these veins are usable, the physician is called into the Execution Chamber to perform a cut-down procedure.

#### Venipuncture and IV Lines

- 1. The EMT(s):
  - a. Place a tissue towel under the limb or body part to be used to start an IV
  - b. Place a tourniquet around the limb or body part 6-8 inches above the vein to be used.
  - c. Find the best vein to use according to the succession outlined.
  - d. Swab the area with an alcohol pad.
  - e. Determine the size of the catheter to be used which is determined by the size of the vein, 18 gauge being the largest.
  - f. Insert a catheter into the vein bevel side up at a shallow angle, feeding the plastic catheter sleeve into the vein.

The flash chamber of the catheter fills with blood, which is the first indicator the catheter is inside a vein.

- 2. An IV Team member attaches the Solution Set line from the right Sodium Chloride bag to the catheter. This is a friction coupling and requires the line to be pushed into the catheter and twisted to secure the connection.
- 3. An IV Team member in the Execution Chamber signals the IV Team member in the Lethal Injection Room to open the clamp on the right bag of Sodium Chloride, near the spike, to allow a flow of Sodium Chloride into the vein.
- 4. Members of the IV Team observe the IV for indication of a well-functioning line. The first indicator is that when the clamp is opened, there is a steady flow/drip inside the drip chamber. The second indicator is that the flash chamber becomes clear of blood as the Sodium Chloride begins to flow. When the IV Team is confident that there is a well-functioning line, the IV Team member in the Lethal Injection Room signals the IV team that there is a successful IV line.
- 5. A member of the IV Team places the Tegaderm transparent dressing over the catheter and secures the line in place with tape.
- 6. The second IV is then started on the left side of the condemned inmate and Steps 1-5 are repeated, using the left bag of Sodium Chloride.

# CHEMICAL ADMINISTRATION AND IV MONITORING

- 1. All members of the IV Team monitor both catheters to ensure that there is no swelling around the catheter that could indicate that the catheter is not sufficiently inside the vein. The IV Team member in the Lethal Injection Room monitors the catheters by watching the monitor in his room, which displays the exact location of the catheter(s) by means of a pan-tilt zoom camera. The IV Team Members observe the drip chambers in both lines to ensure a steady flow/drip into each Solution Set line.
- 2. Next, an IV Team member tapes both hands, palms up, to the arm support to prevent movement. The palms will be down should the back of the hand be used for the catheter.
- When the hands are taped in place, the members of the IV Team leave the Execution Chamber.
- 4. Designated members of the IV Team enter the Lethal Injection Room and assume their pre-assigned stations.
  - a. One IV Team member observes the process, monitoring the catheter sites for swelling or discoloration, and enters the times of the LIC and Saline administration on the Chemical Administration Record sheet. (See Section IX Forms)
  - b. One IV Team member observes the process and hands the labeled/numbered/colored syringes to the Executioner in the prescribed order.
- The Executioner selects either the left or right Solution Set line based on the flow/drip inside the drip chamber. If both lines are equal, the left line nearest the Executioner is used.
- 6. When the Warden gives the signal to proceed with the execution, the Executioner clamps the line near the spike. The Executioner receives the first syringe from the member of the IV Team and inserts and twists it into the extension line.

#	DRUG SEQUENCE	INDENTIFIER LABEL	VOLUME
1.	MIDAZOLAM	[DRUG NAME, RED#1]	50 cc
2.	MIDAZOLAM	[DRUG NAME, RED #2]	50 ce
3,	SALINE FLUSH	[DRUG NAME, RED #3]	50 cc
4.	VECURONIUM BROMIDE	[DRUG NAME, RED #4]	50 cc

5.	VECURONIUM BROMIDE	[DRUG NAME, RED #5]	50 cc
6.	SALINE FLUSH	[DRUG NAME, RED #6]	50 cc
7.	POTASSIUM CHLORIDE	[DRUG NAME, RED #7]	60 cc
8.	POTASSIUM CHLORIDE	[DRUG NAME, RED #8]	60 cc
9.	SALINE FLUSH	[DRUG NAME, RED #9]	50 cc

- 7. The Executioner pushes on the plunger of the #1 syringe (red) with a slow, steady pressure. Should there be or appear to be swelling around the catheter or if there is resistance to the pressure being applied to the plunger, the Executioner pulls the plunger back. If the extension line starts to fill with blood, the execution may proceed. If there is no blood, the Executioner discontinues with this line. He starts the process on the other line with the back-up set of syringes starting with syringe #1(blue) and following all of Step 6.
- An IV Team Member hands the syringes to the Executioner and both IV Team Members observe the correct order of the syringes as the Executioner injects the LIC and saline solution.
- After the last syringe has been injected, the Executioner closes the extension line with a clamp and opens the line below the spike to allow a drop of 1-2 drops per second in the drip chamber.
- The Executioner signals the Warden that all of the LIC and saline solution have been administered.

# VI. DEATH WATCH PROCEDURES LETHAL INJECTION



RIVERBEND MAXIMUM SECURITY INSTITUTION

# STAFF RESPONSIBILITIES AND SPECIAL PROCEDURES FOR INMATES ON DEATH WATCH

Purpose: The purpose of this operating procedure is to designate staff responsibilities

and establish uniform property, privileges, and institutional guidelines for

condemned inmates with signed court orders for execution.

Application: All inmates who have exhausted all appeals available to them and have an

execution date within the next four days.

#### 1. Housing and Security Assignments

- A. The inmate is transferred to Building 8 (Capital Punishment) three (3) days prior to the scheduled execution.
- B. Correctional officers are assigned to the housing area in a manner consistent with TDOC Policy #506.16.2, which sets forth the guidelines for the Death Watch Supervisor.

# Middle Tennessee Institutional Notification and Advisement of Law Enforcement Agencies

Upon determination of the execution date and time, the Commissioner, Director of Communications and Community Relations, Assistant Commissioner of Operational Support, Assistant Commissioner of Prisons, Correctional Administrator, Correctional Program Director, Wardens of Tennessee Prison for Women, Deberry Special Needs Facility, and Turney Center may be advised by Riverbend's Warden or his designee. Should circumstances develop which necessitate it, tactical activities are coordinated by the Director of Investigation and Compliance after conferring with the Assistant Commissioner of Prisons. Formulation of security personnel is at the discretion of the Assistant Commissioner of Prisons.

# State-Issued Property and Possession Limit

The inmate is allowed only the items listed below. Any other item is considered contraband and confiscated in accordance with institutional policy.

- A. Standard issue of outer clothing
- B. One bed
- C. One mattress, pillow, and standard issue of linens
- D. One toothbrush
- E. One tube of toothpaste
- F. One bar of soap
- G. One electric razor (to be issued and used under direct supervision only)
- H. Two towels, one washcloth
- Two pairs of shorts and t-shirts (male inmates). Two pairs of panties and bras (female inmates). Underwear will be exchanged daily.
- J. Toilet tissue as needed.

- K. Stationery 12 sheets, 3 stamped envelopes, 3 pencils. Pencils will be in possession of officer when not in use.
- L. Religious materials as issued by institutional chaplain
- M. Legal documents, books, and papers as requested
- N. Medication prescribed by the institutional doctor (to be issued and used under direct supervision only)
- O. One walkman type radio (state owned)
- P. One television outside door in front of cell (state owned)
- Q. Newspapers as requested and available (no more than two in cell at a time)
- R. Feminine hygiene items as necessary and appropriate

#### 4. Commissary Privileges

The inmate has commissary privileges with purchasing and possession limits specified in post orders. Glass, aerosol, and metal containers are not allowed during the final days of pre-execution monitoring.

#### 5. Disposition of Unauthorized or Contraband Items

Contraband items found in the possession of condemned inmates are confiscated and disposed of in accordance with institutional Policy #506.15.1.

#### 6. Package Permits

Package permit privileges are suspended for inmates on Death Watch. Any package already mailed is received and stored with the inmate's other property.

#### Library, Legal Library Services, Periodical Subscriptions

- A. The condemned inmate may request legal materials from the law library in writing. Such materials are carefully inspected by the Death Watch Supervisor. There will be no exchanges of communication with inmate legal clerks and the condemned inmate.
- B. The inmate may continue to receive periodical subscriptions, but may not order new subscriptions. Periodicals, newspapers, etc., are allowed to accumulate during the final week. Only two periodicals and two newspapers may be retained by the inmate.

#### 8. Diet

Three (3) meals per day are fed to all condemned inmates, except holidays and weekends, which will be two meals just as general population. Special dietary instructions for medical reasons are followed.

#### 9. Recreation

Recreational activities for inmates on Death Watch are suspended.

#### 10. Television and Radio Privileges

Television and radio privileges are the same as routinely provided, except that during the Death Watch period, the television is located outside the inmate's cell.

#### 11. Personal and Legal Phone Calls

The inmate may make unlimited calls to anyone on his pre-approved telephone list. He may make and receive phone calls to legal counsel without restriction.

#### 12. Visitation Privileges

#### A. Social

- 1. Only those individuals on the inmate's approved visiting list are allowed visits during the Death Watch.
- 2. All visits are held in the Death Watch area, and physical contact between the visitor(s) and inmate is not permitted. Visits are between the hours of 9:00 am and 3:00 pm, and limited to two hours duration.
- The number of visitors allowed to visit at any one time is as flexible as circumstances permit, and is at the discretion of the Associate Warden of Security.
- 4. A final visit, during which physical contact between the inmate and immediate family is permitted, may be authorized by the Warden. The Warden's decision is based on the individual circumstances of each case.
  - a. Security procedures, including searches, are of the minimum deemed necessary by the Associate Warden of Security.
  - b. Contact visits are supervised by no fewer than two correctional officers chosen by the Death Watch Supervisor with the concurrence of the Associate Warden of Security.

#### B. Religious

- Priest(s), or ministers, of recognized religious faiths may visit the inmate in the same manner as provided for social visits in 12 (A).
- 2. A final visit by the inmate's priest, minister, or spiritual advisor may be permitted by the Warden between 3:00 pm 5:00 pm, prior to the execution. This visit takes place at the front of the inmate's cell.

- a. The priest, minister, or spiritual advisor may not accompany the inmate into the Execution Chamber.
- b. At the inmate's request, a staff chaplain may visit on request and/or accompany the inmate into the Execution Chamber.

#### C. Legal Services

- 1. The attorney of record or other Tennessee licensed attorney representing the inmate may visit up to one (l) hour before the time of execution.
- 2. The attorney is permitted telephone contact with the condemned inmate during the last hour prior to execution.
- 3. Visits with attorneys are non-contact and are conducted with provision for the privacy of verbal exchange but under full and continuous observation by at least two correctional officers.

#### D. Media

- No media interviews are held with the inmate after placement on Death Watch.
- 2. Telephone interviews with media representatives are not permitted.
- 3. Representatives of the news media are not allowed inside the secure perimeter of the institution during the time of active Death Watch or during an execution for any purpose whatsoever, unless selected as a witness to the execution.

# **EXECUTION TEAM**

- The purpose of this operating procedure is to outline the duties and responsibilities
  of the Execution Team members in carrying out the death sentence by lethal
  injection.
- 2. The Execution Team shall consist of: the Warden, Associate Warden of Security, Executioner, IV Team, Extraction Team, Death Watch Team, Lethal Injection Recorder, Facility Maintenance Supervisor, Security Systems Technician(s), and Escort Officer(s). The identity of the Execution Team is confidential.
- 3. Readily available to the Execution Team are radios with holster, keys, and restraints.
- 4. The following procedures shall apply:
  - A. The Execution Team's Officer in Charge and/or the Assistant Officer in Charge conducts a training session at least once each month at which time all equipment will be tested. The training includes a simulated execution (i.e. IV lines, IV Drip).
  - B. A week before a scheduled execution, the Officer in Charge and Assistant assembles the Execution Team in the Execution Chamber area to prepare and test all appliances and equipment for the scheduled execution.
  - C. The Warden ensures that the Execution Team carries out the following instructions:
    - Assemble all other members of the Execution Team in the Execution Chamber before the scheduled execution and review their specific assignments and duties.
    - 2. Ensure that all equipment is properly placed.
    - The inmate is removed from the holding cell and placed in the Execution Chamber by the Extraction Team members previously assigned those duties, under the direction of the Assistant Officer in Charge.
    - When the condemned inmate is secured in place in the Execution Chamber, all members of the Extraction Team will retire to the holding cell area.
    - When the lethal injection process has been completed, the Warden/designee is advised.
    - 6. After the physician pronounces the inmate deceased, the designee informs the Commissioner that the sentence has been carried out.

Ray, July 5, 2018 Page 51

- 7. The body is removed and placed in a body bag by the Execution Team and Medical Examiner's staff. The LIC and syringes used are placed in the body bag and closed.
- 8. The body is placed in the Medical Examiner's vehicle.
- 9. The Execution Team, under the direction of the Officer in Charge, cleans the equipment and Death Watch area. The holding cell is cleaned thoroughly with the mattress and pillow sanitized. Equipment shall be stored in its proper location. An entry is made in the post log documenting the completion of these procedures.
- The Execution Chamber and Death Watch areas are secured. The Execution Team reports to the Warden's Office for additional instructions.

# DEATH WATCH SUPERVISOR

- The duties and responsibilities of this post are that of observation and supervision of all activities concerning a condemned inmate(s) during pre-execution (Death Watch) monitoring. The post is the entrance area leading into the Death Watch area. The Death Watch Supervisor assumes authority of all personnel assigned to pre-execution monitoring (Death Watch). The duties are the general supervision and control of other security personnel assigned to monitor the condemned inmate during the time under Death Watch to include preparation of the condemned inmate(s) prior to execution. There may be one Floor Officer per shift assigned.
- 2. This officer must be a Correctional Lieutenant or higher. The officer reports directly to the Warden or Associate Warden of Security. During off-duty hours, he will remain on standby status unless relieved by another Lieutenant or Captain upon orders of the Warden or Associate Warden of Security.
- 3. Equipment needed: radio with holster, keys, and restraints.
- 4. Specific duties and responsibilities

#### A. Immediate Action

- Upon notification of the assignment (normally when a Death Watch reaches active stage), the Death Watch Supervisor prepares to assume the duty schedule reflected above.
- 2. He reviews the post orders for the Control Officer and Floor Officer and becomes familiar with all functions of subordinates.
- 3. He ensures that the condemned inmate, upon reaching active Death Watch status, personally inventories and packs away all items he is not permitted to retain. The inmate is permitted to retain a copy of the inventory. The sealed property is retained in storage in Building 8 until ordered removed or surrendered to the inmate's designee.
- 4. He is responsible for escorting the condemned inmate to Building 8 and placing him in a cell after strip searching and exchanging his clothing.
- 5. He ensures that all significant information is entered on the Supervisor's Log. ALL PERSONS ENTERING THIS AREA FOR ANY PURPOSE WILL SIGN IN AND OUT, and a record of activity must be logged accurately.
- He ensures that sufficient clothing in the inmate's size is retained in the preparation area to accommodate an exchange each time the condemned inmate leaves his cell.

#### B. Subordinate Personnel

- 1. He supervises all subordinate personnel.
- 2. He ascertains the phone numbers and addresses of all subordinate personnel in order that they may be contacted after hours.
- 3. He ensures that all orders and instructions are read and understood by all subordinate personnel.

#### C. Routine Security Measures, Checks, Logs

- He maintains or causes to be maintained (by the Control Officer) a "Supervisor's Log" of activities.
- 2. He personally supervises the feeding of all meals during his shift. He ensures that no inmates are utilized in the feeding of any meal during an active Death Watch, including preparing the trays.
- 3. He keeps all unauthorized personnel out of the area.
- 4. He ensures that the security of the area is reported to the Control Room each half-hour during an active Death Watch.
- 5. He does not permit anyone to enter the condemned inmate's cell except by order of the Warden, Associate Warden of Security or Shift Captain. The only exception is a life-threatening emergency.
- 6. He ensures that the condemned inmate is handcuffed from behind anytime he leaves his cell. The inmate remains handcuffed until he is returned to his cell. (The inmate may be handcuffed in the front if a restraint belt is used. Restraints may be removed if the inmate is secured in a non-contact visiting room.)
- 7. Any time the inmate is moved, he will receive a double escort.
- At least one (1) officer remains in the area, even if it is temporarily vacant.
- He ensures that the area is kept clean and orderly. The inmate's holding cell is cleaned daily by assigned staff. The inmate is moved to an adjoining cell while the cleaning process is being accomplished.
- D. Normally the inmate receives telephone calls from a special extension plugged in at his cell location. When the telephone is not in use, ensure its security and storage away from the cell.

# E. Emergencies and Other Contingencies

- 1. In the event of self-inflicted or other injury to the inmate, the Death Watch Supervisor takes immediate and decisive action. He contacts the medical clinic immediately to send assistance.
- 2. He personally supervises the dispensing of any medication on a single unit dosage basis.
- 3. He immediately notifies the Shift Supervisor, Associate Warden of Security, or Warden in the event of an emergency.

# CONTROL MONITOR

- At the beginning of the Death Watch, the officer assigned to this post will assume his duties.
- 2. This officer must be a Correctional Corporal or higher. The officer reports directly to the Death Watch Supervisor, Associate Warden of Security, or Warden at the beginning of pre-execution monitoring until relieved or until the execution is stayed or carried out.

#### A. Immediate Action

- Upon notification, the officer assumes the duties and responsibilities as described herein and the shift supervisor is alerted of the delegated assignment.
- 2. The Control Monitor begins maintenance of the Death Watch Supervisor's log ensuring the recording of significant detailed information.
- 3. During pre-execution monitoring, the Control Monitor ensures that only the following persons are authorized to enter the area:
  - a. Warden
  - b. Associate Warden
  - c. Captain/Lieutenant
  - d. Officers to assist in routine functions (i.e., showers, escort, shakedown) as authorized by Death Watch Supervisor
  - e. Any medical or security personnel deemed appropriate in an emergency situation
  - f. Prison Chaplain
  - g. Commissioner
  - h. Assistant Commissioner of Operational Support
  - i. Assistant Commissioner of Prisons
  - i. General Counsel
- He ensures the cleanliness of the area as well as the cell area during pre-execution monitoring.
- B. Routine Security Measures, Security Checks, and Logs
  - He keeps an accurate chronological log of post activities.
  - He keeps a sign-in and sign-out log for every person who enters or leaves the Death Watch area.
  - He maintains close surveillance of subordinate personnel.

Page 56

- He keeps all unauthorized personnel out of the area, to include inmates, other employees, and visitors.
- He reports the security of the post to the Control Room every thirty minutes.
- 6. He personally ensures that the condemned inmate is handcuffed (behind his back) anytime he leaves his cell. A restraint belt may be used. The handcuffs may be removed when the inmate is receiving non-contact visits.
- He ensures that when a condemned inmate is moved, he is escorted by two officers designated by the Death Watch Supervisor.
- 8. He ensures that when the condemned inmate is moved from his cell, he is searched and placed in different clothing. The same clothing may be reused until soiled, so long as it is thoroughly inspected before reissuing.

#### C. Visiting

- He ensures that all visiting is non-contact and is held in the visiting area next to the Control Room, unless otherwise directed.
- He ensures escorts for visiting during pre-execution monitoring are provided by two experienced correctional officers assigned by the Death Watch Supervisor.
- He ensures that supervision of visiting for condemned inmates in preexecution monitoring is designated by the Death Watch Supervisor.
- 4. He ensures that an accurate log of pertinent information to include names of each visitor, time of arrival and departure of each visitor, and inmate is maintained by the officer assigned to a supervised visitation.
  - a. The number of persons authorized and the visiting hours are in accordance with specific instructions issued by the Warden or Associate Warden of Security.
  - Allowable commissary items are listed in Section E.
- D. He ensures that the inmate is allowed only the items listed below. Any other item is considered contraband and confiscated in accordance with institutional policy.
  - Standard issue of outer clothing

Ray July 5, 2018

- 2. One bed
- 3. One mattress, pillow, and standard issue of linens
- 4. One toothbrush
- 5. One tube of toothpaste
- 6. One bar of soap
- 7. One electric razor (to be issued and used under direct supervision only)
- 8. Two towels, one washcloth
- 9. Two pair of shorts and t-shirts (male inmates). Two pairs panties and bras (female inmates). Underwear will be exchanged daily.
- 10. Toilet tissue as needed
- 11. Stationery 12 sheets, 3 stamped envelopes, 3 pencils (Pencils will be in possession of officer when not in use.)
- 12. Religious tracts as issued by Institutional Chaplain
- Legal documents, books, and papers as requested
- Medication prescribed by institutional doctor (to be issued and used under direct supervision only)
- 15. One walkman type radio (state owned)
- 16. One television outside door in front of cell (state owned)
- 17. Newspapers as requested and available (no more than two in cell at a time)
- 18. Feminine hygiene items as necessary and appropriate
- E. The inmate may order and purchase the following items on the first day of Death Watch status:
  - Soft Drinks (opened by officer and served in a paper cup)
  - 2. Candy bars
  - 3. Cookies, crackers, potato chips

Note: All orders and deliveries are inspected and delivered by the officer.

This includes removal of non-transparent candy wrappers. He avoids handling of contents except with a napkin, tissue, or sanitary disposable gloves.

# F. Telephone Calls

- The condemned inmate may receive authorized telephone calls while in pre-execution monitoring status.
- Specific instructions for each phone call are given by the Warden, Associate Warden of Security or Death Watch Supervisor, and are logged (no exceptions). Each phone call is supervised.
- 3. The inmate receives telephone calls from a special extension plugged in at his cell location. When the telephone is not in use, the Control Monitor personally ensures its security and storage away from the cell

#### G. Emergencies and Other Contingencies

- If any employee is taken hostage, he is without authority regardless of rank.
- In the event of self-inflicted or other injury to the inmate, the Control
  Monitor takes immediate and decisive action. He contacts the medical
  clinic immediately to send a physician or ranking medical person if a
  physician is not available.
- The Control Monitor immediately notifies the Warden, Associate Warden of Security, Death Watch Supervisor, and Shift Supervisor.

#### FLOOR OFFICER MONITOR

- The duties and responsibilities of this post are in the direct supervision and monitoring of a condemned inmate's activities during the final days of pre-execution monitoring.
- This officer may be a correctional officer or higher. The officer reports directly to the Control Monitor. The officer is posted in the area directly in front of the cells. He must remain alert on his post at all times, maintaining direct observation of the condemned inmate.
- Equipment required: radio with holster and restraints
- 4. Specific Duties and Responsibilities
  - A. Immediate Action

Upon notification, the officer assumes the duties and responsibilities as described herein, and the shift supervisor is alerted of the delegated assignment.

- B. Routine Security Measures, Security Checks, and Logs
  - The Floor Officer Monitor closely observes the condemned inmate's activities and immediately reports to the Death Watch Supervisor or Control Monitor any unusual circumstances or activities.
  - 2. He ensures that all eating utensils and trays are removed from the cell when not in use.
  - He remains posted at the cell front, but may enter the condemned inmate's cell with the assistance of a second officer if circumstances warrant it.
  - The cell door key(s) remains in the possession of the Control Monitor except as needed.
  - 5. He converses freely with the inmate, but avoids opinionated or inflammatory statements. He does not discuss personal feelings regarding the death penalty. He does not make promises to the inmate. All requests by the inmate not covered herein are referred to the Death Watch Supervisor.
  - 6. He does not leave his post unless properly relieved.
  - He visually inspects and thoroughly examines all items permitted into
    or out of the inmate's cell. He carefully examines all clothing sent
    from the clothing room.

- 8. He performs a very thorough strip search of the inmate any time the inmate enters or exits his cell.
- He exchanges the inmate's clothing any time the inmate enters or exits the cell. The same clothing may be reused until it becomes soiled.
- 10. He ensures that the condemned inmate is handcuffed behind his back any time he leaves his cell. The inmate remains handcuffed until he is returned to his cell. The inmate may be handcuffed in front if a restraint belt is used. Restraints may be removed if the inmate is placed in a secure, non-contact visiting room.
- 11. He ensures that all post orders are being followed. It is expected that all floor officer monitors conduct themselves in a professional manner. A calm, mature atmosphere should be maintained.
- 12. The officer is responsible for the daily cleanliness of his area and the cell areas. Normally, the day shift is responsible for sweeping and mopping the entire area. However, the officer ensures that the area remains in a state of cleanliness and trash containers are emptied during his tour. All trash is to be personally removed by staff and deposited in the appropriate containers located outside the secure confines of the institution.
- 13. He maintains or causes to be maintained (by the Control Officer) a Supervisor's Log of Activities.
- 14. He personally supervises the feeding of all meals during the shift. He ensures that no inmates are utilized in the feeding of any meal to the condemned inmate during an active Death Watch, including preparing the trays.
- He keeps all unauthorized personnel out of the area.
- When the inmate on death watch is female, the floor officer monitor ensures that a privacy screen is used to shield the inmate from sight of male staff and visitors while she is showering, using the toilet, or changing clothing.

# DEATH WATCH PROCEDURES - LETHAL INJECTION

#### DAY 1

- Security staff are assigned to posts in the Death Watch area. The supervisor is a Correctional Lieutenant or higher.
- 2. Death Watch logs are activated during the entire Death Watch period. All activity unique to the Death Watch and execution must be documented. Areas addressed include, but are not limited to: inmate's behavior, actions, movements, communications initiated and received concerning Death Watch activities.
- 3. The condemned inmate is moved to Death Watch status in Building 8.
- 4. The inmate's property is inventoried and stored as specified in TDOC Policy #504.02.
- 5. The institutional chaplain begins daily visits with the inmate.
- 6. The visiting status of the inmate changes to non-contact.
- 8. Designated personnel test execution-related equipment to include the closed circuit TV, telephones, intercoms, etc.
- 9. Inmate clothing is obtained and issued as needed.
- 10. The Chaplain requests instructions for release of the inmate's body in writing. If no recipient is designated, the Warden arranges for a pauper's burial.

# DAY 2

- 1. The Food Service Manager is advised of meal needs for TDOC and other agency support staff.
- 2. The inmate orders his last meal.
- 3. The Chaplain confirms funeral arrangements with the family, if available.

Page 62

**Attachment 4** 

# DAY 3 - EXECUTION DAY

- 1. Security Systems personnel test the closed circuit TV system and the audio system.
- 2. The Food Service Manager prepares and serves the last meal. The inmate may request a special meal. The meal is provided within reason as determined by the Warden. Cost must not exceed \$20.00.
- 3. The Director of Communications and Public Relations arrives to handle media inquiries.
- 4. The LIC(s) is/are removed from secured storage and delivered to the Lethal Injection Room.

# DAY 3 -EVENING SCHEDULE

# 5:00 pm

- 1. By prior planning, the Execution Team arrives and reports directly to the Executioner waiting area in Building 8. Their identities are known by the fewest number of staff necessary.
- 2. Beginning at 5:00 pm, the only staff authorized in the capital punishment unit are:
  - a. Commissioner or designed
  - b. Warden
  - c. Associate Warden
  - d. Lethal Injection Recorder
  - e. Death Watch Supervisor and assigned officers
  - f. Chaplain
  - g. Physician and associate
  - h. Executioner (Executioner waiting area)
  - i. IV Team
  - j. Extraction Team

Any exceptions to the above must be approved by the Warden or Commissioner.

- 3. The inmate is dressed in cotton trousers, shirt, cotton socks, or cloth house shoes.
- 4. Official witnesses report to the Administration Building conference room no later than 5:30 pm. They are greeted by Escort Officers, processed through checkpoint, and moved to the Parole Board Room in Building 8, where they remain until final movement to the witness room.
- 5. Immediate family members of the victim report to the Administration Building no later than 6:15 pm and are greeted by Escort Officers. These witnesses are security cleared and escorted to the conference room in Building 8, where they remain until final movement to the victim family members witness room.
- The Lethal Injection Recorder or designee and designated EMTs report to the Execution Chamber for preparation. The Lethal Injection Recorder or designee checks the phones in the Execution Chamber.
- 7. The Medical Examiner's staff and the physician are stationed in the capital punishment garage.

# 6:30 pm

- 1. Victim family member witnesses are secured in the Building 8 conference room by the Escort Officers no later than 6:45 pm.
- Official witnesses are secured in the Building 8 Parole Board Room by the Escort Officers no later than 6:45 pm.

# 7:00 pm

- Beginning at 7:00 pm, the only staff authorized to be in the Execution Chamber are the Warden, those TDOC employees designated by him to carry out the execution, the Attorney General/designee, and the Defense Counsel witness.
- 2. At the command of the Warden or Associate Warden of Security, the Extraction Team approaches the holding cell and asks the condemned inmate to approach the cell door and be handcuffed. After being handcuffed, he is asked by the Extraction Team Leader to step back and place his hands above his head on the wall at the rear of the holding cell. (If the condemned inmate refuses to cooperate, the Extraction Team enters the holding cell and removes the inmate).
- The Extraction Team places the condemned inmate on the gurney and secures him in restraints.
- 4. The condemned inmate is moved to the Execution Chamber.
- 5. The Lethal Injection Recorder or designee records the time the condemned inmate enters the Execution Chamber.
- 6. The IV Team establishes IV lines into both arms as instructed in Section V of this manual.
- 7. Official witnesses and victim family members are secured in the appropriate witness rooms.
- The Attorney General/designee and the Defense Counsel witness will exit the execution chamber and be secured in the official witness room.
- 9. The closed circuit television camera and audio system are activated.

# 7:10 pm

- Blinds to the witness room(s) are opened by the Warden and Associate Warden of Security.
- The Warden contacts the Commissioner to ensure that no last minute stay or reprieve has been granted.
- 3. The Warden permits the condemned inmate to make a last statement.
- The Warden gives the signal to proceed and the Executioner begins to administer the first chemical. The Lethal Injection Recorder documents the time the process begins.
- After 500 mgs of midazolam and a saline flush have been dispensed, the Executioner shall signal to the Warden, and await further direction from the Warden.
- The Warden shall wait two minutes following the administration of midazolam and the saline flush before assessing the consciousness of the inmate.
- 7. At this time, the Warden shall assess the consciousness of the condemned inmate by brushing the back of his hand over the condemned inmate's eyelashes, calling the condemned inmate's name loudly two times, and grabbing the trapezius muscle of the shoulder with the thumb and two fingers and twisting. Observation shall be documented. The condemned inmate's unresponsiveness will demonstrate that the inmate is unconscious, and the Warden shall direct the Executioner to resume with the administration of the second and third chemicals. If the condemned inmate is responsive, the Warden shall direct the Executioner to switch to the secondary IV line. See Contingency Issues on p. 69.
- 8. Following the completion of the lethal injection process, and a five-minute waiting period, all blinds are closed, the closed circuit TV camera is disengaged, and the privacy curtain is closed. The Warden then asks the Physician to enter the room to conduct an examination. The Physician reports his findings to the Warden or designee. If the inmate is not deceased, the procedures on p. 69 shall be followed.
- The inmate is pronounced deceased by the Physician. The Lethal Injection Recorder or designee records the time that death is pronounced.
- 10. The Warden or designee announces that the sentence has been carried out and invites the witnesses to exit. The Warden announces the following: "The sentence of has been carried out. Please exit."
- 11. The witnesses are then escorted from the witness rooms by Escort Officers. After the witnesses exit, the Warden or designee notifies the Commissioner that the sentence of death has been carried out.

- 12. The Commissioner or designee notifies all appropriate State officials that the sentence has been carried out, Media representatives are notified by the TDOC Director of Communications and Public Relations or designee.
- 13. The Extraction Team removes the restraints.
- 14. The Medical Examiner staff assists in removal of the body and placement in the Medical Examiner's vehicle, which is in the capital punishment garage.
- 15. The Medical Examiner's vehicle is cleared to exit the facility.
- The Lethal injection Recorder completes the Lethal Injection Execution Recorder Checklist.

# POST EXECUTION

- 1. The body is transported to the State Medical Examiner for examination and release.
- 2. The Assistant Commissioner of Prisons conducts an operational debriefing at the appropriate time.
- 3. The Commissioner arranges for or mandates an EAP debriefing as needed.

#### CONTINGENCY ISSUES

#### IV Line Alternatives

The cut-down procedure is used unless the Physician chooses a different method to find an IV site.

Interruptions of the delivery of the lethal injection drugs in the primary IV line or inmate exhibits signs of consciousness following administration of first syringes containing midazolam.

The Executioner switches to the secondary IV line and, starting with syringe #1 (blue), begins the administration of the second set of syringes using the reserve tray. Following the administration of the second set of syringes containing midazolam and the saline flush, the Warden shall conduct a second consciousness check as set forth on p. 66 herein before proceeding with the administration of the second and third chemicals.

#### Repeating the Lethal Injection Process

If the inmate is not deceased after the initial set of syringes has been injected, the physician returns to the designated waiting area. The curtain is opened, blinds raised, camera activated, and the Warden gives the command to repeat the lethal injection procedure with the second set of syringes (blue). After this procedure is completed, the blinds will once again be closed, closed-circuit TV camera disengaged, and the privacy curtain closed. The Warden will once again ask the Physician to enter the room and check for signs of life.

# VII. VICTIM SERVICES



RIVERBEND MAXIMUM SECURITY INSTITUTION

Rev. July 5, 2018

Page 70

#### VICTIM SERVICES

#### Notification

The TDOC Victim Services Director works closely with the victim liaison from the Attorney General's Office, to confirm the list of victims/family members/interested parties registered for notification. Letters and packets are sent to each. The letter is specific to the registrant's permission to view the execution, as mandated by law:

- Victim family members: Those who are permitted to witness the execution. These
  persons receive a letter, requesting their choice to witness or attend the execution.
- Other victim family members: Extended family members who may wish to attend
  the execution to provide support to those who are permitted to view the execution,
  but by law, are not personally allowed to view the execution.
- Other interested party/support persons: Persons identified by victim family members who would attend the execution to provide support to those who are permitted to view the execution, with permission granted on a case-by-case basis by the Warden.

#### Packets include:

- · Cover letter
- · Official letter
- Official response forms
- · Copy of the TN law 40-23-116 Manner of executing sentence of death -- Witnesses
- . DVD "The Other Side of Death Row"
- · Booklet "What to Expect at an Execution"
- Map
- Media guidelines
- Critical Incident Stress Management flier

These notifications are sent out to correspond in time to the announcement of the media lottery.

The Victim Services Director prepares a list of persons who plan to witness the execution, and of those who plan to attend the execution. The Victim Services Director will communicate any desire to speak to the media to the TDOC Director of Communications and Public Relations.

#### Accompaniment

The facility provides a private room in the Administration Building for persons viewing and attending the execution to use. Those witnessing or attending the execution are brought to the facility by the Attorney General's Office at a time agreed upon by TDOC Central Office and the Warden. The Victim Services Director meets them at the facility and escorts them to the private room. This room provides a place for witnesses to leave belongings and for attendees to wait for the return of the witnesses.

The Victim Services Director will accompany witnesses through the execution process. A designee will be assigned to remain and wait with any persons who accompany and wait in the Administration Building for witnesses to return.

At the time determined by the Warden/designee, the witnesses are processed through the check-point and taken into the prison facility room(s) next to the visitor galley, where they will remain until escorted into the victim's viewing room for the execution.

After the execution is completed, the witnesses are escorted back to the Administration Building where they are reunited with any persons who were there waiting for them. The TDOC Director of Communications and Public Relations will arrange for witnesses to speak to the media should they desire to do so. Afterward, the entire group will be escorted out of the prison to their awaiting vehicles.

# CONFIDENTIAL NOT FOR PUBLIC RELEASE

VIII. PERIMETER SECURITY
PRIOR TO, DURING, AND SUBSEQUENT TO AN EXECUTION



RIVERBEND MAXIMUM SECURITY INSTITUTION

# CONFIDENTIAL

IX. FORMS



RIVERBEND MAXIMUM SECURITY INSTITUTION

Rev. July 5, 2018

# NOTIFICATION LETTER TO SHERIFF'S OFFICE TO WITNESS EXECUTION OF INMATE



STATE OF TENNESSEE
DEPARTMENT OF CORRECTION
RIVERBEND MAXIMUM SECURITY INSTITUTION
7475 COCKRILL BEND BOULEVARD
NASHVILLE, TENNESSEE 37243-0471
TELEPHONE (615) 350-3100 FAX (615) 350-3400

Date				
John Doe, Sheriff Tennessee County Sheriff PO Box 000 City, TN 37209	s Department			
Dear Sheriff Doe:				
County (CST) on that date.	Department of Cor. was convicted of F oty case #_ execution for	irst Degree Murder An order ha	and sentenced to s been received se	Death regarding heduling inmate
Pursuant to TCA 40-23-11 be present at the carrying			crime was commit	ted is entitled to
The Tennessee Department execution of inmate on the respective line be signature to my office at to attend, provide a telephould be at the River notification letter with you letter to the Checkpoint Occupant of the contact me by calling 615-	elow indicating your the Riverbend Maxim phone number where bend Institution by u, along with a pictur Officer. If you have a	n order to expedite intentions. After um Security Instite you may be contoured in the state of t	this process, please rwards, fax the 1 ution at 615-350-3- acted day or night I at the facility, please ling this matter, p	se sign and date letter with your 400. If you plan t. Further, you and bring your ease present the
Warden	-			
ABC:aa				
I will attend.	Telephone No.			
I will not attend,	Signature		Date	
Rev. July 5, 2018				Page 80

### NOTIFICATION LETTER TO INMATE'S FAMILY TO WITNESS EXECUTION



STATE OF TENNESSEE DEPARTMENT OF CORRECTION RIVERBEND MAXIMUM SECURITY INSTITUTION 7475 COCKRILL BEND BOULEVARD NASHVILLE, TENNESSEE 37243-0471 TELEPHONE (615) 350-3100 FAX (615) 350-3400

Date Ms. Mary Jane Smith PO Box 000 City, TN 37209 Dear Ms. Smith: Records of the Tennessee Department of Correction reflect that on \_\_\_\_\_\_, inmate was convicted of First Degree Murder and sentenced to Death regarding County case #\_\_\_\_\_ An order has been received scheduling inmate
's execution for \_\_\_\_\_. The execution is scheduled for 7:00 pm on that date. Pursuant to TCA 40-23-116, members of the condemned inmate's immediate family may be present at the carrying out of such death sentence. Records indicate that you are the \_\_\_\_\_ of inmate \_\_\_\_\_ therefore, you are eligible to be present. The Tennessee Department of Correction needs to know if you are interested in viewing the legal execution of inmate \_\_\_\_\_\_. In order to expedite this process, please sign and date on the respective line below indicating your intentions. Afterwards, fax the letter with your signature to my office at the Riverbend Maximum Security Institution at 615-350-3400. If you plan to attend, provide a telephone number where you may be contacted day or night. Further, you should be at the Riverbend Institution by 5:30 pm on \_\_\_\_\_ and bring your notification letter with you, along with a picture ID. Upon arrival at the facility, please present the letter to the Checkpoint Officer. If you have any questions regarding this matter, please feel free to contact me by calling 615-350-1103, extension 3103, for further information. Warden ABC: aa Signature Date I will attend. Telephone No. Signature Date I will not attend Telephone No. Page 81

Rev. July 5, 2018

# PHYSICIAN'S INVENTORY CHECKLIST

	(4)	5cc syringes
	(4)	Small tubes Betadine ointment
	(12)	Pair gloves (sterile), size 7½
	(12)	Pair gloves (sterile), size 8
	(2)	Prep kits
_	(2)	BP cuffs
	(2)	Stethoscope(s)
	(1)	Flashlight with batteries
	(8)	Chux
	(1)	Cut-down trays
_	(2)	Lidocaine 2%
	(2)	Lidocaine 2% with Epinephrine
	(2)	4-0 vicryl
	(2)	4-0 ethilon sutures
	(1)	5-0 vicryl
	(2)	5-0 ethilon sutures
	(2)	PPE size XL
	(1)	PPE size XXL
	(2)	Faceshields
	(1)	Scissors
	(2)	Scalpel #11 & #15

# IV TEAM INVENTORY CHECKLIST

 Normal saline 1000 cc or more
 Solution set
Extension tubing sufficient to reach condemned inmate
 Tourniquets – various styles
 Assortment of IV catheters (range 18 gauge to 21 gauge)
 Assortment of surgical tape
Arm boards
 Tegaderm transparent dressing
 Alcohol pads
Sharps container
 4x4 Gauge pads
Red biohazard bag
 Chux
Latex-free gloves

# CHEMICAL PREPARATION TIME SHEET

Date	
$\mathbf{RE}$	<u>ED</u>
500 mg Midazolam	Time
2-Syringes prepared by	at
Witnessed by	-
100 mg Vecuronium Bromide	
2-Syringes prepared by	at
Witnessed by	
240 mEq Potassium Chloride	
2-Syringes prepared by	at
Witnessed by	
Saline	
3-Syringes prepared by	at
Witnessed by	

Rev. July 5, 2018

### BLUE

500 mg Midazolam	Time	e
2-Syringes prepared by	at	
Witnessed by		
100 mg Vecuronium Bromide		
2-Syringes prepared by	at	
Witnessed by		
240 mEq Potassium Chloride		
2-Syringes prepared by	at	
Witnessed by		
Saline		
3-Syringes prepared by	at	
Witnessed by		

# DAY OF EXECUTION - LETHAL INJECTION EXECUTION RECORDER CHECKLIST

Inmate Name_	Inmate #
Date	
TIME	
	Report to designated area for final briefing
	Extraction Team and IV Team report to Death Watch Supervisor's office for fin briefing. IV Team sets up IV system.
	Physician in place
	IV Team in place (EMTs and Officers)
	Medical Examiner in place
	Team Leader in place
	Check blinds and curtains
	Advise Escort Officer to transport Official Witnesses to Parole Room
	Advised by Escort Officer that Official Witnesses are in Parole Room
	Advisc Escort Officers (2) to escort Victim's Witnesses to Viewing Room
	Advised by Escort Officers (2) that Victim's Witnesses are in place
	Warden or designee checks to ensure execution is to proceed
	Gurney positioned in Death Watch Area
	Extraction Team enters cell and secures condemned inmate to gurney
	Advise Escort Officer to transport Official Witnesses to Death Watch vestibule
	Advised by Escort Officer that Official Witnesses are in the vestibule
	IV Team enters the Execution Chamber
	IV Team exits the Execution Chamber
	Advise Escort Officer to "Transport Official Witnesses in place"
	Recorder's Initials

Rev. July 5, 2018

# DAY OF EXECUTION - LETHAL INJECTION EXECUTION RECORDER CHECKLIST (continued)

Inmate Name_	Inmate #
Date	
TIME	
	Advised by Escort Officer that "Witnesses are in place"
	Warden checks with Command Center to proceed
	Warden orders blinds opened, closed circuit TV activated, and audio activated for viewing rooms.
	Warden asks inmate for any last comments
	Warden orders Execution Team to proceed
	Lethal Injection process completed
	Blinds and curtains closed and closed circuit TV deactivated
	Physician enters the Execution Chamber
	Physician pronounces death - exact time
	Audio deactivated to witness rooms
	Advise Escort Officers (2) to remove Victim's Witnesses
	Advise Commissioner or designee in Command Center that execution is completed
	Physician and EMTs depart
	Medical Examiner escorted to chamber to take possession of body. Pictures will be taken of body and Execution Chamber prior to removal of body
	Advised by Escort Officer (2) Victim's Witnesses are at Checkpoint
	Advise Escort Officer to remove Official Witnesses
	Advised by Escort Officer that Official Witnesses are at Checkpoint
	The body removed from the institution
	Recorder's Initials

Rev. July 5, 2018

# DAY OF EXECUTION - LETHAL INJECTION EXECUTION RECORDER CHECKLIST (continued)

Inmate Name	Inmate #	
Date		
Inmate's Comments if any:		
Lethal Injection Recorder	Date	
Warden	Date	

# LETHAL INJECTION CHEMICAL ADMINISTRATION RECORD

Inmate Name	Inmate #	
Date		
	SET 1 (Red)	
	Chemical	Time Begi
Syringe 1	Midazolam	
Syringe 2	Midazolam	
Syringe 3	Saline	
(Two minute waiting period)		
Consciousness check notes:		
Syringe 4	Vecuronium Bromide	
Syringe 5	Vecuronium Bromide	
Syringe 6	Saline	
Syringe 7	Potassium Chloride	
Syringe 8	Potassium Chloride	
Syringe 9	Saline	
	Enc	d Time
Warden		

Rev. July 5, 2018

# LETHAL INJECTION CHEMICAL ADMINISTRATION RECORD

Inmate Name	Inmate #				
Date					
	SET 2 (Blue)				
	Chemical	Time Begin			
Syringe 1	Midazolam	-			
Syringe 2	Midazolam				
Syringe 3	Saline	-			
Two minute waiting period)					
Consciousness check notes: _					
Syringe 4	Vecuronium Bromide				
Syringe 5	Vecuronium Bromide				
Syringe 6	Saline				
Syringe 7	Potassium Chloride				
Syringe 8	Potassium Chloride				
Syringe 9	Saline				
	E	nd Time			
Recorder Signature	~				
Warden					

Rev. July 5, 2018

### State of Tennessee

### DEPARTMENT OF CORRECTION

### News Release

	ports that pursuant to the order of the accordance with state law, the capital has been
Time of execution was	am/pm on (date)
(Inmate's name)	was pronounced dead by attending
physician at	am/pm.

### Affidavit Concerning Method of Execution

Under Tennessee law, you have the right to have your execution carried out by lethal injection. You also have the option of waiving this right --- and choosing electrocution as the method of your execution. The purpose of this affidavit is to allow you an opportunity to either waive your right to have your execution carried out by lethal injection or to decline to waive that right. Failure to complete this form will result in the execution being carried out by lethal injection. You will not be given another opportunity to waive your right to have your execution carried out by lethal injection. If you waive your right to have your execution carried out by lethal injection, you may rescind that waiver by contacting the Warden no later than 14 days prior to the date of the execution and signing a new affidavit to that effect.

I,						ving choice con	cernin	g the
method of my	execution s	et to be carrie	d out o	n thed	ay of	*	_1	
_		e right to have auted by electr			rried out by	lethal injection	and c	hoose
					Sign	ature of Inmate	2	
		n given the o hal injection a				have my execu	tion ca	rried
					Sign	ature of Inmate		
I certify	that I	presented, TDOC		Affidavit	Concerning, and	g Execution	to	inmate
		refused to sign		affidavit.				
					Sign	ature of Warde	n/Desi	gnee
Sworn to and	subscribed	before me this	S	_day of		, 20		
My Commissio	on expires				Nota	ary Public		
Rev. July 5, 201	.8							Page 92



### STATE OF TENNESSEE DEPARTMENT OF CORRECTION 4th FLOOR RACHEL JACKSON BLDG. 320 SIXTH AVENUE NORTH NASHVILLE, TENNESSEE 37243-0465

### APPLICATION FOR NEWS MEDIA REPRESENTATIVE TO ATTEND AN EXECUTION OF A SENTENCE OF DEATH

Name of Inmate Under Sentence of Death		
Name of News Media Outlet		
Name of News Media Representative		
Mailing Address		
Phone Fax		
E-Mail Address		
Indicate the news media pool to which the applicant news media agency is to be assigned.		
News Media Agency (print, radio or television) in the county where the offense occurred (if print, also designate Metro or Community below)		
Associated Press		
Metro Print Media Agency		
Community Print News Media Agency		
Other Television News Media Agency		
Other Radio News Media Agency		
PLEASE NOTE: The Department will accept only one (1) application from each news media agency. A personal because the named as a News Media Agency Representative on only one (1) application. No news media agency representative selected to witness the execution of a sentence of death shall have exclusive rights to the store that the execution of the death sentence is complete, all media representative witness shall make		

themselves available for a news conference for other news media representatives not selected to attend the execution. Submission of an application constitutes acceptance of this condition.

Rev July 5, 2018

# RULES OF DEPARTMENT OF CORRECTION ADULT SERVICES DIVISION

# CHAPTER 0420-3-4 SELECTION OF NEWS MEDIA AGENCY REPRESENTATIVES TO ATTEND AN EXECUTION OF A DEATH SENTENCE

#### TABLE OF CONTENTS

 0420-3-4-.01
 Prefice
 0420-3-4-.04
 Application and Selection Process

 0420-3-4-.02
 Applicability
 0420-3-4-.05
 Wilness Guideliums

 0420-3-4-.03
 Definitions

### 0420-3-4-.01 PREFACE

Under the authority of T.C.A. §40-23-116, the Department of Correction is authorized to promulgate rules that establish criteria for the selection of news media representatives to attend an execution of a sentence of death.

Authority: T.C.A. §40-23-116. Administrative History: Original rule filed July 28, 1999; November 29, 1999. Repeal and new rule filed November 22, 2000; effective February 6, 2001.

### 0420-3-4-02 APPLICABILITY

Pursuant to the authority of T.C.A. §40-23-116, these rules shall apply to all news media agencies and their representatives

Authority: T.C.A. §40-23-116. Administrative History: Original rule filed July 28, 1999; November 29, 1999. Repeal and new rule filed November 22, 2000; effective February 6, 2001.

### 0420-3-4-03 DEFINITIONS

- Community Print News Media Agency: A Print News Media Agency other than a Metro Print News Media Agency.
- (2) General Interest and Coverage: The handling of a broad range of spot news such as traffic accidents, fires, disasters, governmental events, as well as economic, business, social, sports, and human interest news.
- (3) Metro Print News Media Agency. A Print News Media Agency which maintains a full-time presence at the state Capitol, covering day-to-day operations of state government.
- (4) News Media Agency: A Print, Radio or Television News Media Agency or The Associated Press.
- (5) News Media Agency Representative: A person Regularly Employed by a News Media Agency and designated by such News Media Agency to attend and witness an execution of a death sentence on behalf of the New Media Agency.
- (6) Print News Media Agency: A newspaper of general circulation, bearing a title or name, regularly issued at least as frequently as once a week for a definite price, having second class mailing privilege, being not less than four (4) pages, published continuously during the immediately preceding one-year period, which is published for the dissemination of news of general interest, coverage and circulation in an area within Tennessee.

February, 2001 (Revised)

Rev. July 5, 2018

### SELECTION OF NEWS MEDIA AGENCY REPRESENTATIVES TO ATTEND AN EXECUTION OF A DEATH SENTENCE

(Rule 0420-3-4-03, continued)

- (7) Radio News Media Agency. The Tennessee Radio Network or a radio broadcast station which regularly disseminates news of general interest and coverage and has either its city of license (as determined by the federal government) or broadcast transmitter located in Tennessee.
- (8) Regularly Employed: Employed on a consistent, continuing basis and not solely for the purpose of witnessing an execution of a sentence of death or otherwise on a temporary or short-term basis.
- (9) Television News Media Agency: A television broadcast station which regularly disseminates news of general interest and coverage and has either its city of license (as determined by the federal government) or broadcast transmitter located in Tennessee.
- (10) Warden: Warden of the Riverbend Maximum Security Institution.

Authority: T.C.A. § 40-23-115; § 40-23-116. Administrative History: Original rula filed November 22, 2000; effective February 6, 2001.

#### 0420-3-4-.04 APPLICATION AND SELECTION PROCESS

- (1) The selection of News Media Agency Representatives shall be by drawing to be held at Riverhend Maximum Security Institution, 7475 Cockrill Bend Industrial Road, Nashville, Tennessee.
- (2) The Public Information Office of the Department of Correction shall notify all News Media Agencies of a scheduled drawing through issuance of an advisory to the Associated Press. An announcement will also be published in the Tennessee Administrative Register; provided, however, in the event the Department has insufficient advance notice of an execution date to meet publication deadlines for the Tennessee Administrative Register, the announcement shall be issued as soon as practicable after the Department receives notice of the execution date.
- (3) The advisory and announcement shall include the following:
  - (a) Deadline date, time and location for receiving applications from a News Media Agency desiring to be included in the open drawing to witness the execution of the death sentence.
  - (b) Date, time, and location where the open drawing will take place
- (4) To be eligible for the drawing, a News Media Agency shall submit an application on a form provided by the Department of Correction on or before the deadline specified in the advisory and/or notice. The applicant agency shall designate its News Media Agency Representative and the news media pool for which it qualifies under these rules. The Department will accept only one (1) application from each News Media Agency. A person may be named as a News Media Agency Representative on only one (1) application.
- (5) The Warden or designee shall assign an identifying number to each application received. Prior to the commencement of the drawing the Warden or designee shall post a list containing the News Media Agency name, News Media Agency Representative name, number and assigned category of each application which meets the requirements set forth in this rule.
- (6) Procedure for Drawing
  - (a) From those applications received which meet the requirements set forth in this rule, a total of seven (7) News Media Agencies shall be selected. The agencies shall be selected from the following categories in the following order:
    - The Associated Press (one application);

February, 2001 (Revised)

(Rule 0420-3-4-.04, continued)

- 2. One News'Media Agency in the county where the offense occurred;
- 3. One Metro Print News Media Agency;
- 4. One Community Print News Media Agency,
- 5. Two Television News Media Agencies; and
- 6. One Radio News Media Agency,
- (b) In the event more than one qualifying application is received for category (a)(u), the applications not selected in that category shall be reassigned to appropriate categories.
- (c) If one or more categories cannot be filled due to an insufficient number of qualifying applications in the category, qualifying applications remaining after all other selections have been made shall be combined into one selection pool from which an application shall be drawn to fill each unfilled position.
- (d) After seven (7) News Media Agency Representatives have been selected through the process set out in (a) through (c), all remaining applications shall be combined into one selection pool from which a first alternate and a second alternate shall be drawn. Alternates shall be allowed, in order of selection, to substitute for a News Media Agency Representative selected as a witness who is unable to attend and wimess the execution of a death sentence.
- (7) After the drawing the Department of Correction shall promptly issue an advisory to the Associated Press identifying the News Media Agency Representatives selected.
- (8) News Media Agency Representatives shall be subject to the approval of the Warden. The Warden may, in the Warden's discretion, disapprove or exclude a witness for reasons of safety or security. No News Media Agency Representative shall be related to the condemned prisoner or the condemned prisoner's victims or vactims or have any personal interest in the case. News Media Agency Representatives must be eighteen (18) years of age or older.
- (9) The Department of Correction will allow no substitution of News Media Agencies or News Media Agency Representatives.
- (10) In the event the execution does not take place within one (1) year of the date of the drawing, the Commissioner, in the Commissioner's sole discretion, may cancel the result of a drawing and, if necessary, direct that a new drawing be held.

Authority: T.C.A. § 40-23-116. Administrative History: Original rule filed November 22, 2000; effective February 6, 2001.

### 0420-3-4.-05 WITNESS GUIDELINES

- (1) No News Media Agency Representative allowed to witness the execution of a death seutence shall have exclusive rights to the story. Immediately after the execution of the death sentence is complete, all News Media Agency Representatives shall make themselves available for a news conference of other news media representatives and shall remain at the news conference until it is completed.
- (2) The news conference shall be held at a location designated by the warden immediately following the execution.

February, 2001 (Revised)

# SELECTION OF NEWS MEDIA AGENCY REPRESENTATIVES TO ATTEND AN EXECUTION OF A DEATH SENTENCE

CHAPTER 0420-3-4

(Rule 0420-3-4- 05, continued)

- (3) Photographic or recording equipment are prohibited at the execution site during the execution.
- (4) News Media Agency Representatives shall abide by all departmental and institutional rules and policies, and the directives of authorized staff. Failure of a witness to do so may result in the witness being excluded and for removed from the premises. The News Media Agency Representative and the News Media Agency being represented shall be ineligible to attend future executions without the specific approval of the Commissioner.

Authority: T.C.A. § 40-23-116. Administrative History: Original rule filed November 22, 2000; effective February 6, 2001.

February, 2001 (Revised)

4

J,	, TDOC#, sele	ect the
following defense counsel witness:		
	Signature of Inmate	Date
I certify that I presented this Affid	avit to Select Defense Counsel Witr	
	, TDOC#	, and
The inmate refused	to sign.	
I witnessed the inm	ate sign this affidavit.	
	Signature of Warden/Designee	Date
Sworn to and subscribed before me	this day of	20
	My Commission expires	
Notary Public		

	PHARMACY SERVICES AGREEMENT
and	This PHARMACY SERVICES AGREEMENT ("Agreement") is being made and entered into by between ("Pharmacy") and
being	("Department") on thisday, 20, and is made for the purposes and the consideration herein expressed.
	WITNESSETH:
	WHEREAS, Pharmacy is a pharmacy licensed in the
use; a for ca contro Depa forth comp	WHEREAS, Department is a State of Tennessee governmental agency that is responsible and  WHEREAS, Department is a State of Tennessee governmental agency that is responsible arrying out sentences of death by means of lethal injection; and  WHEREAS, Department desires to engage Pharmacy to provide Department with certain olled substances and/or compounded preparations for lethal injection administration by the rtment to those individuals sentenced to death; and  WHEREAS, Pharmacy and Department have agreed to enter into this Agreement setting the terms under which Pharmacy will provide certain controlled substances and/or ounded preparations to Department for use in lethal injection.  Now, Therefore, in consideration of the covenants and agreements set forth herein, macy and Department hereby agree as follows:
	Article 1 SERVICES
Depa shall be us subst nature	1.1 Controlled substance. Upon a written request, which may be sent conically via facsimile or electronic mail, by Department, Pharmacy shall provide rement with the requested controlled substance. Quantities of the controlled substance be limited to an amount that does not exceed the amount the Department anticipates may sed in the Department's office or facility before the expiration date of the controlled ance and is reasonable considering the intended use of the controlled substance and the of the services offered by the Department. For controlled substance, Pharmacy shall nee all drugs in accordance with applicable licensing regulations adopted by the and the United States Food and Drug
Admir	nistration that pertain to pharmacies dispensing controlled substance.
Depa prepa	1.2 <u>Compounding Preparations</u> . Upon a written request, which may be sent onically via facsimile or electronic mail, by Department, Pharmacy shall provide rtment with the requested compounded preparation. Quantities of the compounded tration shall be limited to an amount that does not exceed the amount the Department pates may be used in the Department's office or facility before the expiration date of the

compounded preparation and is reasonable considering the intended use of the compounded

Rev July 5, 2018

preparation and the nature of the services offered by the Department. For compounded preparations, Pharmacy shall compound all drugs in a clean sterile environment in compliance with pharmaceutical standards for identity, strength, quality, and purity of the compounded drug that are consistent with United States Pharmacopoeia guidelines and accreditation Departments. In addition, Pharmacy shall compound all drugs in accordance with applicable licensing regulations adopted by the \_\_\_\_\_\_\_\_\_ that pertain to pharmacies compounding sterile preparations.

- 1.3 <u>Limitation on Services</u>. Pharmacy shall only provide controlled substance and compounding preparations that it can prepare to ensure compliance with pharmaceutical standards for identity, strength, quality, and purity of the compounded drug that are consistent with United States Pharmacopoeia guidelines and accreditation Departments. In the event Department requests a controlled substance or compounded preparation which Pharmacy is not able to fill, Pharmacy shall notify Department.
- 1.4 Recalls. In the event that Pharmacy determines that a recall for any controlled substance or compounded preparation provided hereunder is warranted Pharmacy shall immediately notify Department of the medication and/or preparations subject to the recall. Pharmacy shall instruct Department as how to dispose of the medication or preparation, or may elect to retrieve the medication or preparation from Department. Pharmacy shall further instruct Department of any measures that need to be taken with respect to the recalled medication or preparation.

# Article 2 OBLIGATIONS OF DEPARTMENT

- 2.1 <u>Written Requests</u>. All requests for controlled substances and compounded preparations must be in writing and sent to Pharmacy via electronic mail or facsimile. The following shall appear on all requests:
  - A. Date of request:
  - B. FOR COMPOUNDED PREPARATIONS ONLY: Name, address, and phone number of the practitioner requesting the preparation;
  - C. Name, strength, and quantity of the medication or preparation ordered; and
  - D. Whether the request needs to be filled on a STAT basis.
- 2.2 <u>Use of Controlled Substance and Compounded Preparations.</u> Department agrees and acknowledges that all controlled substance and compounded preparations provided by Pharmacy may only be used by Department in carrying out a sentence of death by lethal injection and may not be dispensed or sold to any other person or entity. Department assumes full responsibility for administering any controlled substance or compounded preparations.
- 2.3 Recordkeeping. Department agrees to maintain records of the lot number and beyond-use date of a controlled substance or compounded preparation to be administered or administered by Department that was prepared by Pharmacy. Department agrees to maintain inventory control and other recordkeeping as may be required by applicable federal and state laws and regulations.

Ray July 5, 2018

# Article 3 TERM AND TERMINATION

3.1 Term. The Effective Date of this Agreement shall be the date first specified above. The term of this Agreement shall be for a period of one (1) year unless sooner terminated by either party pursuant to the terms and provisions hereof. If this Agreement is not terminated by either party prior to the anniversary date of this Agreement or any renewal term, this Agreement shall automatically renew for an additional one (1) year term.

### 3.2 <u>Termination</u>.

- A. Either party to this Agreement may terminate this Agreement, with or without cause, by providing the other party sixty (60) days prior written notice of said termination.
- B. Pharmacy may immediately terminate this Agreement in the event of any of the following:
  - 1. Department ceases to provide professional services for any reason.
  - 2. Department's professional license is revoked, terminated, or suspended.
  - Department declares bankruptcy.
  - Department fails to comply the terms of this Agreement and fails to cure such breach within 5 business days of receiving notice of the breach.
- C. Department may immediately terminate this Agreement in the event of any of the following:
  - 1. Pharmacy's professional license is revoked, terminated, or suspended.
  - Pharmacy is excluded or debarred from participation in the Medicare and/or Medicaid programs for any reason.
  - 3. Pharmacy declares bankruptcy.
  - Pharmacy fails to comply the terms of this Agreement and fails to cure such breach within 5 business days of receiving notice of the breach.

# Article 4 REPRESENTATION

4.1 Representation by TN Attorney General. The Tennessee Attorney General's Office will represent or provide representation to Pharmacy in any civil lawsuit filed against Pharmacy for its acts or omissions arising out of and within the scope and course of this agreement except for willful, malicious or criminal acts or omissions or for acts or omissions done for personal gain. Any civil judgment leveled against Pharmacy arising out it's acts or omissions pursuant to this agreement will be reimbursed by the State in accordance with the terms of T.C.A. § 9-8-112. The Attorney General's Office will advocate before the Board of

Claims for full payment of any judgment against Pharmacy arising out of a civil lawsuit in which the Attorney General's Office represents or provides representation to Pharmacy.

### Article 5 Miscellaneous

- 5.1 <u>Amendment</u>. This Agreement may be amended only by mutual agreement and reduced to writing and signed by both parties hereto.
- 5.2 Payment. Pharmacy agrees to submit invoices within thirty (30) days after rendering services and/or providing controlled substances or compounded preparations to: TDOC Fiscal Director, Rachel Jackson Building, 6<sup>th</sup> Floor, 320 6<sup>th</sup> Avenue North, Nashville, Tennessee, 37243. Department agrees to pay an annual fee to Pharmacy in the amount of \$5,000.00 (five thousand dollars).
- 5.3 <u>Captions</u>. Any caption or heading contained in this Agreement is for convenience only and shall not be construed as either broadening or limiting the content of this Agreement.
- 5.4 <u>Sole Agreement</u>. This Agreement constitutes the sole and only agreement of the parties hereto and supersedes any prior understandings or written or oral agreements between the parties respecting the subject matter herein.
- 5.5 <u>Controlling Law.</u> This Agreement shall be governed by and construed in accordance with the laws of the State of Tennessee. The parties hereto expressly agree that this Agreement is executed and shall be performed in Davidson County, Tennessee, and venue of all disputes, claims and lawsuits arising hereunder shall lie in Davidson County, Tennessee.
- 5.6 Severability. The sections, paragraphs and individual provisions contained in this Agreement shall be considered severable from the remainder of this Agreement and in the event that any section, paragraph or other provision should be determined to be unenforceable as written for any reason, such determination shall not adversely affect the remainder of the sections, paragraphs or other provisions of this Agreement. It is agreed further, that in the event any section, paragraph or other provision is determined to be unenforceable, the parties shall use their best efforts to reach agreement on an amendment to the Agreement to supersede such severed section, paragraph or provision.
- 5.7 Notice. Any notices under this Agreement shall be hand-delivered or mailed by certified mail, return receipt requested to the parties at the addresses set forth on the signature page of this Agreement, or such other addresses as the parties may designate to the other in writing from time to time.

Rev. July 5, 2018

- Agreement, at all times, is subject to applicable state, local and federal laws including, but not limited to, the Social Security Act and the rules, regulations and policies adopted thereunder and adopted by the \_\_\_\_\_\_\_, as well as the public health and safety provisions of state laws and regulations. The parties further recognize that this Agreement shall be subject to amendments of such laws and regulations, and to new legislation. Any such provisions of law that invalidate, or otherwise are inconsistent with the terms of this Agreement, or that would cause one or both of the parties to be in violation of the laws, shall be deemed to have superseded the terms of this Agreement; provided, however, that the parties shall exercise their best efforts to accommodate the terms and intent of this Agreement to the greatest extent possible consistent with the requirements of applicable laws and regulations.
- acknowledge and agree that each party shall comply with all applicable rules regulations, laws and statutes including, but not limited to, any rules and regulations adopted in accordance with and the provisions of the Health Insurance Portability and Accountability Act of 1996 ("HIPAA"). The parties hereby specifically agree to comply with all privacy and security rules, regulations and provisions of HIPAA and to execute any required agreements required by all HIPAA Security Regulations and HIPAA Privacy Regulations whether presently in existence or adopted in the future, and which are mutually agreed upon by the parties. In addition, in the event the legal counsel of either party, in its reasonable opinion, determines that this Agreement or any material provision of this Agreement violates any federal or state law, rule or regulation, the parties shall negotiate in good faith to amend this Agreement or the relevant provision thereof to remedy such violation in a manner that will not be inconsistent with the intent of the parties or such provision. If the parties cannot reach an agreement on such amendment, however, then either party may terminate this Agreement immediately. This section shall survive the termination of this Agreement.
- 5.10 Referral Policy. Nothing contained in this Agreement shall require, directly or indirectly, explicitly or implicitly, either party to refer or direct any patients to the other party.
- 5.11 Assignment. This Agreement is not assignable without the other party's prior written consent.
- 5.12 <u>Independent Contractor Status</u>. In performing their responsibilities pursuant to this Agreement, it is understood and agreed that Pharmacy and its pharmacists and other professionals are at all times acting as independent contractors and that the parties to this Agreement are not partners, joint-venturers, or employees of one another.
- 5.13 Non-Waiver. No waiver by one of the parties hereto of any failure by the other party to keep or perform any provision, covenant or condition of this Agreement shall be deemed to be a waiver of any preceding or succeeding breach of the same, or any other provision, covenant or condition.
- 5.14 <u>Counterparts/Execution</u>. This document may be executed in multiple counterparts, each of which when taken together shall constitute but one and the same instrument. In addition, this Agreement may be executed by facsimile or electronic signature, which shall constitute an original signature.

Rev. July 5 2018

- 5.15 No Third-Party Beneficiaries. No provision of this Agreement is intended to benefit any third party, nor shall any person or entity not a party to this Agreement have any right to seek to enforce or recover any right or remedy with respect hereto.
- 5.16 <u>Confidentiality</u>. Both parties agree to keep this Agreement and its contents confidential and not disclose this Agreement or its contents to any third party, other than its attorneys, accountants, or other engaged third parties, unless required by law, without the written consent of the other party.

IN WITNESS WHEREOF, the parties have hereunto caused their authorized representatives to execute this Agreement as of the date first set forth above.

Ву:	By:	
Name	Name:	
Title:	Title:	TDOC Commissioner
Date:	Date:	
Address:	Address:	320 6 <sup>th</sup> Ave. North, 6 <sup>th</sup> Floor Nashville, TN 37243

Rev. July 5, 2018